#### **RSPO** | Roundtable on Sustainable Palm Oil

## RSPO INDEPENDENT SMALLHOLDER STANDARD

### INDONESIA NATIONAL INTERPRETATION

For the Production of Sustainable Palm Oil

## 2020

Endorsed by the RSPO Board of Governors on 14 February 2022

Document Title	: RSPO Independent Smallholder Standard
	Indonesia National Interpretation
<b>Document Code</b>	: RSPO-STD-T06-026 V1 ENG
Endorsed Date	: Endorsed by Board of Governors on 14 February 2022
Contact	: rspo@rspo.org

## **TABLE OF CONTENTS**

LIST C	OF AG		page 2
INTRO	ODU	CTION	page 3
01		e: Understanding the who, what and how of the RSPO Independent Ilholder Standard Who can use the RSPO Independent Smallholder Standard to pursue RSPO Certification	page 7 <b>8</b>
	1.2	To what does the RSPO Independent Smallholder Standard apply	9
	1.3	How to get certified under the RSPO Independent Smallholder Standard	11
	1.4	Which Standard to use if the RSPO Independent Smallholder Standard does not apply?	12
02	RSP	O Phased Approach for Independent Smallholder Certification	page 13
	2.1	Certification, Claims and Benefits	16
		2.1.1 Eligibility - entry level	18
		2.1.2 Milestone A – continual improvement and progress	18
		2.1.3 Milestone B – continual improvement and full compliance	18
03	Nor	mative Requirements of the RSPO Independent Smallholder	page 20
05	Stan	dard	
	3.1	Principles, Criteria and Indicators	21
		3.1.1. Further guidance to interpret the Principles, Criteria and Indicators	
		3.1.2 Smallholder Declaration	23
		3.1.3 Skipping indicators that are not applicable	24
		3.1.4 Support for smallholders	24
		3.1.5 Gender Inclusivity	26
		3.1.6 Additional considerations	26
	3.2	The Internal Control System Requirements for Smallholder Groups	57
_		3.2.1 Support for group managers to form a group	58
04	Guid	lance for group managers and individual group members	page 64
	4.1	Guidance	65
			age 116
		· · · · · · · · · · · · · · · · · · ·	age 127
Annex			age 129
		History and Presence of Land Conflict	
			age 137
Annex	(5 – l	ist of Worker p	age 142

## LIST OF ACRONYMS

ACRONYM	MEANING
CSPO	Certified Sustainable Palm Oil
FFB	Fresh Fruit Bunch
FPIC	Free Prior and Informed Consent
GAP	Good Agricultural Practices
HCS	High Carbon Stock
HCV	High Conservation Value
ICS	Internal Control Systems
IP	Identity Preserved
IPM	Integrated Pest Management
ISH	Independent Smallholders
LUCA	Land Use Change Analysis
MB	Mass Balance
PCI	Principles, Criteria and Indicators
PPE	Personal Protective Equipment
P&C	Principles and Criteria
RaCP	Remediation and Compensation Procedure
RSPO	Roundtable on Sustainable Palm Oil
RTE	Rare, threatened or endangered
SG	Segregated
ТоС	Theory of Change



## INTRODUCTION

The RSPO Independent Smallholder Standard was developed in response to the growing recognition by stakeholders for the need to increase smallholders' inclusion into the RSPO system through a mechanism that takes into consideration the diversity of challenges and situations faced by smallholders globally, together with their varying needs and concerns.

RSPO has always recognised the importance of smallholders and the need for increasing their inclusion. The RSPO Smallholder Strategy, endorsed by the RSPO Board of Governors (BoG) on 14 June 2017, mandates the simplification of the RSPO certification system and standard (Principles, Criteria and Indicators) in order to better meet the needs and contexts of smallholders. In 2018, the RSPO Theory of Change (ToC) identified the goal to include more smallholders into the system so that they produce palm oil sustainably while achieving a sustainable livelihood.

The RSPO Independent Smallholder Standard (RSPO ISH Standard) responds to the needs and challenges of independent smallholders with simple and straightforward requirements and cost-effective tools that consider diversity, capacity and incentives. As part of the simplification process, the RSPO ISH Standard places larger responsibility on group managers, when compared to the past group certification system.

#### INTRODUCTION

This standard complements the RSPO Principles and Criteria for the Production of Sustainable Palm Oil 2018 (P&C 2018). The RSPO ISH Standard is organised into three impact areas using the RSPO ToC as a framework.

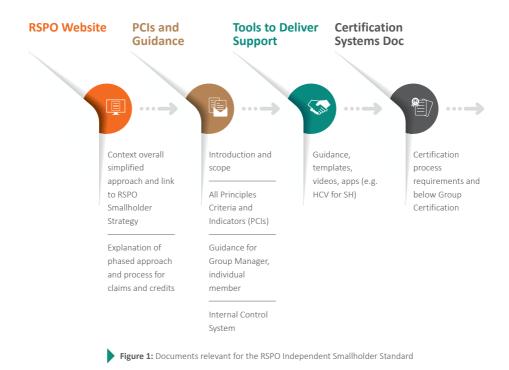
Impact Area ToC	ISH Standard
<b>PROSPERITY</b> Competitive, resilient, and sustainable sector	Principle 1: Optimise productivity, efficiency, positive impacts and resilience
<b>PEOPLE</b> Sustainable livelihoods & poverty reduction. Human rights protected, respected & remedied	Principle 2: Ensure Legality, Respect for Land Rights, and Community Wellbeing Principle 3: Respect workers' rights and conditions
<b>PLANET</b> Conserved, protected and enhanced ecosystems that provide for the next generation	Principle 4: Protect, conserve and enhance ecosystems and the environment





The RSPO ISH Standard is part of a wider RSPO system. To support independent smallholders to move towards sustainability and livelihood improvements, the RSPO also has tools and training materials specifically targeted to smallholders, including the RSPO Smallholder Trainer Academy (STA). In addition to this, RSPO has offered independent smallholders access to support funds through the RSPO Smallholder Support Fund (RSSF).

The figure below presents an overview of all the documents that are relevant for smallholder certification under the RSPO ISH Standard.



#### INTRODUCTION

This document encompasses the RSPO ISH Standard itself, the normative requirements of the standard as described within the Principles, Criteria and Indicators. It also provides guidance for both group managers and individual smallholders to implement the criteria and indicators.

The document is organised as follows:

Section	Content	Key User
Section 1	Scope: Understanding the who, what and how of the Independent Smallholder Standard	<ul> <li>All users of the Standard:</li> <li>Group managers</li> <li>Independent smallholders</li> <li>NGOs and technical assistance providers</li> <li>Buyers of independent smallholder credits</li> <li>Certification Bodies</li> <li>Traders, buyers and large oil palm growers</li> </ul>
Section	RSPO phased approach for independent smallholder certification	All users of the standard
Section 3	<ul><li>The Normative Documents:</li><li>a. Principles, Criteria and Indicators of the Independent Smallholder Standard</li><li>b. System Requirements for Group Formation and Management</li></ul>	<ul><li>a. Group managers and independent smallholders; technical assistance providers</li><li>b. Group managers</li></ul>
Section	Guidance for group managers and individual group members	Group managers, independent smallholders, group managers, technical assistance providers
Annex 1	Definitions	All users of the Standard
Annex 2	Smallholder Declaration	Group manager and independent smallholder group members
Annex 3	Disclosure Form for Land Tenure and Utilisation History and Presence of Land Conflict	Group manager and independent smallholder group members
Annex 4	Form for Record of Land Conflict Resolution	Group manager and independent smallholder group members
Annex 5	List of Workers	Group manager and independent smallholder group members



# 01

SCOPE: UNDERSTANDING THE WHO, WHAT AND HOW OF THE RSPO INDEPENDENT SMALLHOLDER STANDARD

This section on scope defines to whom this standard and system applies, who can use this standard to pursue certification, as well as how it applies.

7

## **1.1** Who can use the RSPO Independent Smallholder Standard to pursue RSPO Certification

This RSPO ISH Standard is only applicable to those smallholders that qualify as independent smallholders and is applicable for sustainable palm oil production in Indonesia. Smallholders can be both men and women.

#### A smallholder can pursue certification through the RSPO ISH Standard if:

- They are NOT a scheme smallholder (see definition Annex 1).
- The total size of their oil palm production area is smaller than or equal to 20 ha
  - The threshold size of independent smallholders in Indonesia is 20 ha. This threshold refers to the cumulative agricultural land of legal ownership by individuals and or a nuclear family that stipulated under the Government Regulation (PerPPU) No. 56/1960 regarding the threshold Determination of Agricultural Land and Minister Agrarian Regulation (PerMen) No. 18 Year 2016
  - The maximum threshold of oil palm will be further limited for independent smallholders who also utilize their land to cultivate other crops in addition to oil palm as PERPPU No 56 / 1960 stipulated that a legal ownership by individual and or a nuclear family on the cumulative threshold for oil palm and other crops combined should not exceed 20 Ha
- They have the enforceable decision-making power on the operation of the land and production practices.
- They have the freedom to choose how they utilise the land, type of crops to plant, and how to manage them (how they organise, manage and finance the land).
- They meet any further criteria relative to the applicability of this standard as provided in the National Interpretation Indonesia.



## **1.2** To what does the RSPO Independent Smallholder Standard apply

The RSPO ISH Standard applies to the total combined plots of an individual smallholder that are under oil palm production. This is provided that the cumulative area belonging to the individual smallholder does not exceed the threshold (20 Ha in the Indonesia National Interpretation).

#### This ISH Standard is applicable for:

- Existing plots under oil palm production; AND
- Plots that are allocated for replanting or new planting of oil palm; AND
- Plots that are, or may potentially, be allocated for new planting of oil palm.

#### How to define the total size of a palm production area?

The total size of the oil palm production area is defined by **accumulating all** plots owned by a smallholder, regardless of where they are located.

This includes existing plots with oil palm planting as well as areas available for replanting or areas allocated for new oil palm planting, that are **owned by an individual smallholder within or outside the unit of certification** (e.g. the group that the smallholder is part of).

This means if a smallholder owns and operates oil palm plots outside the group (unit of certification) that is being certified, even if this plot is in another village or another region, it is also counted as part of the cumulative hectares).

## **01** SCOPE: UNDERSTANDING THE WHO, WHAT AND HOW OF THE RSPO INDEPENDENT SMALLHOLDER STANDARD



## **1.3** How to get certified under the RSPO Independent Smallholder Standard

The Unit of Certification for the RSPO ISH Standard is the group manager and all individual members. The certificate holder is the group.



#### The independent smallholder:

- Must be a member of a group of independent smallholders seeking certification
- Can form a new group or join an existing group
- Must sign the Smallholder Declaration committing to meeting full compliance with all requirements of the RSPO ISH Standard (see Annex 2).

#### The Group:

- Must be part of or managed by an officially registered or a legally formed entity, as defined under the national laws of Indonesia
- Must appoint a group manager that meets all the requirements per Principle 1
- Can have members that are at different phases in the certification process (e.g. can have members working towards compliance with Eligibility, Milestone A and Milestone B).
   Members can join at different phases and times, and the members of the group can continue to grow.

#### What is a group? Not all groups look alike:

- ✓ The group manager can be a representative of a mill, an organisation or an individual
- ✓ The group can either be legally registered as an individual or as an organisation
- ✔ The group needs to have a minimum of one member. There is no maximum number
- ✓ The total number of hectares that form part of the group has no upper limit. There is only an upper limit per individual member (please refer to box in Section 1.2).

See also Section 3.2 for further guidance for the group manager and management requirements.



## **1.4** Which Standard to use if the RSPO Independent Smallholder Standard does not apply?

If the RSPO ISH Standard is not applicable because the requirements of independent smallholder or group certification cannot be met, it is still possible to get certified under the RSPO certification system by using one of the following approaches:

a. Group Certification for FFB production.



b. RSPO P&C 2018.





# 02

RSPO PHASED APPROACH FOR INDEPENDENT SMALLHOLDER CERTIFICATION

RSPO



#### RSPO PHASED APPROACH FOR INDEPENDENT SMALLHOLDER CERTIFICATION

The RSPO ISH Standard introduces a phased approach to enable smallholders to achieve compliance over a specified period of time, as presented in Figure 2. The approach includes three phases:

**1**) Entry Level:

Eligibility (E); minimum requirements that need to be met in order to enter the certification system.

#### **2**) Progress:

Milestone A (MS A); intermediate requirements to be met within 2 years.

#### $\mathbf{3}$ ) Full Compliance:

Milestone B (MS B, which is full compliance); final requirements to be met within 1 year of meeting milestone A.

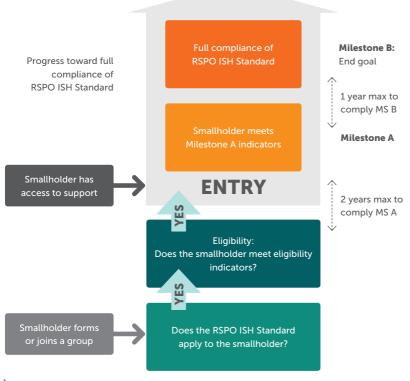


Figure 2: Phased approach for smallholder certification against the ISH Standard





The phased approach allows the smallholder to enter the system once they are part of a group and meet all eligibility indicators. This approach is designed to screen smallholders for the most unsustainable practices and then, for those who are eligible, allow time for continual improvement and progress towards meeting all requirements. Key requirements of this approach are:

- The group needs to demonstrate progress in moving from meeting Eligibility indicators, to indicators listed under Milestone A and finally meeting the indicators of Milestone B.
- Progress must occur within a set timeframe;
  - 1. Two years to progress from Eligibility to Milestone A.
  - 2. One more year to progress from Milestone A to Milestone B.
- Compliance at every milestone is measured by fulfilling all the requirements of the current milestone and all preceding milestones, e.g. to be compliant with Milestone A, the smallholder group has to demonstrate compliance to the Eligibility requirements and requirements of Milestone A.
- A smallholder can progress directly to Milestone B if at Eligibility they can demonstrate compliance with Milestones A and B. They can move forward and be audited for Milestones A and B at the same point of time, as assessed by the group manager and third-party auditors. This is also applicable for any trainings (Milestone A) where the group manager assesses the smallholder already possesses the relevant capabilities.
- At Milestone B, the smallholder needs to be able to demonstrate compliance with and will be audited against all indicators, including those under Eligibility, Milestone A and Milestone B.



The continual improvement process is tied to incentives detailed in the following sub-section.

#### 2.1 Certification, Claims and Benefits

The certification system consists of three phases where each phase has its own requirements for assessing compliance and claims that the smallholder can make as well as benefits for the <u>smallholder</u>.

- At each phase, compliance of the group and its members towards meeting the indicators is assessed through a field-based audit by an accredited Certification Body.
- Claim refers to the status the smallholders can assign to the fresh fruit bunches (FFB) they produce, which is expressed as certified crude palm oil or palm kernel oil (CPO/PKO) equivalence, and can be sold as certified oil through all supply chain models, either via smallholder credits or as physical trade (only at Milestone B).
- Benefit refers to the incentives the smallholders can receive through the sales of certified FFB as RSPO Credits or through the physical supply chain models (Identity Preserved- IP, Segregated - SG, or Mass Balance - MB). Buyers are able to purchase certified oil from smallholders and communicate externally about their sources.

→see <u>here</u> for further info about RSPO Credits.

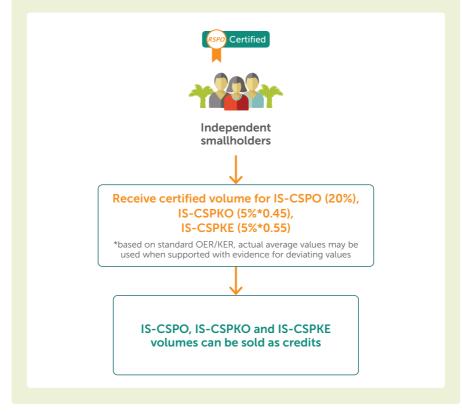




### Principle for converting certified FFB to certified sustainable palm oil (CSPO)

Smallholders can sell their certified FFB to a certified mill through a physical supply chain model or as RSPO Credits equivalent. Eligibility for selling under a physical supply chain model only applies once ISHs reach Milestone B. One tonne of FFB is transferred to tonnes of Certified Sustainable Palm Oil (CSPO) Credits using a default oil extraction rate (OER) of 20%, subject to an auditor's verification and confirmation.

Hence, 100 tonnes of certified sustainable FFB is equal to 20 tonnes of CSPO which is equal to 20 credits. Default Kernel Extraction Rate (KER) also exists for kernel oil or kernel expeller (see figure).



#### 2 RSPO PHASED APPROACH FOR INDEPENDENT SMALLHOLDER CERTIFICATION

The sections below present the general assurance requirements, claims and benefits at each of the three phases, as summarised in Figure 3.

#### 2.1.1 Eligibility - entry level

#### Assurance Requirements

- To demonstrate compliance with eligibility indicators, a field-based audit needs to be conducted by an RSPO accredited Certification Body<sup>1</sup>, as listed by RSPO here (https:// www.rspo.org/certification/bodies)
- All individual members of the group that are ready to be certified at entry level have to meet all Eligibility indicators.

#### **Claims and Benefits**

- Up to 40% of FFB can be sold as RSPO Smallholder Credits (as equivalent to CSPO, CSPKO or CSPKE credits) through the RSPO IT platform and trading system,
- Once Eligibility indicators have been verified, the group may continue to claim the FFB produced as CSPO equivalent and sell as RSPO Smallholder Credits
- The FFB produced cannot be sold through the physical supply chain (IP and SG).

<sup>1</sup> Groups can submit a request to the RSPO Smallholder Support Fund (RSSF) to cover the costs of the first audit of Eligibility indicators.

#### 2.1.2 Milestone A – continual improvement and progress

#### Assurance Requirements

- To demonstrate progress, group members have to meet 100% of the Milestone A indicators while also maintaining compliance with 100% of the Eligibility indicators
- All individual members of the group have to meet all Eligibility indicators and Milestone A indicators
- An accredited Certification Body has to conduct a field-based audit.

#### **Claims and Benefits**

- Groups can demonstrate meeting Milestone A indicators within a maximum of two-years from being certified at the Eligibility phase
- Up to 70% of FFB can be sold as RSPO Smallholder Credits (as equivalent to CSPO, CSPKO or CSPKE Credits) through the RSPO IT platform and trading system The FFB produced cannot be sold through the physical supply chain (IP and SG).

#### 2.1.3 Milestone B – continual improvement and full compliance

#### Assurance Requirements

- A field-based audit of the group is conducted by an accredited Certification Body
- All individual members of the group have to meet 100% of the Milestone B indicators, and also maintain compliance with 100% of the Eligibility indicators and 100% of the Milestone A indicators.

#### **Claims and Benefits**

- Groups can demonstrate meeting Milestone B indicators within a maximum one year from being certified at Milestone A phase
- 100% FFB can be sold as certified to a certified mill through the physical supply chain models (IP, SG or MB); OR
- 100% of FFB can be sold as RSPO Credits CSPO, CSPKO or CSPKE Credits through the RSPO IT platform and trading system; OR
- 100% of FFB can be sold through a combination of physical supply chains and as RSPO Credits.



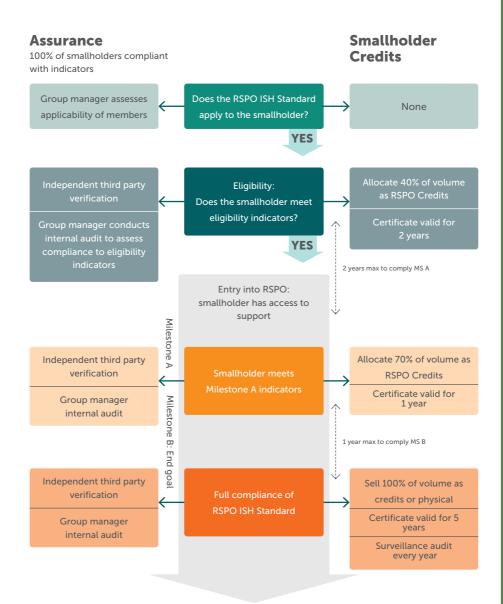


Figure 3: Assurance and smallholder credit claims system



## NORMATIVE REQUIREMENTS OF THE RSPO INDEPENDENT SMALLHOLDER STANDARD

orcosine de cose

Case of the

Con Sol

03



#### 3.1 Principles, Criteria, Indicators

The Principles, Criteria and Indicators (PCI) of the RSPO ISH Standard are comprised of 4 principles, 23 criteria and 58 indicators organised along the RSPO impact areas: Prosperity, People, and Planet:

- The PCI that are applicable to both smallholders (as individual group members) and group managers; and
- The system requirements for Group Formation and Management (including the Internal Control System) that are only applicable to the group manager [not to individual smallholder members of the group].

The PCI should be considered as follows:



## The indicators are presented in three columns, reflecting the three phases toward full compliance.

- Eligibility indicators must be met to enter into the system
- Milestone A indicators must be met to demonstrate that the group continues to make progress towards meeting full compliance
- Milestone B must be met to reach full compliance with the RSPO ISH Standard
- Indicators are cumulative; as such
  - o At Eligibility, 100% of indicators are required for compliance;
  - o At Milestone A, 100% of Eligibility indicators + 100% of Milestone A indicators are required for compliance;
  - At Milestone B, 100% of Eligibility indicators + 100% of Milestone A indicators + 100% of Milestone B indicators are required for compliance.





#### 3.1.1 Guidance to interpret the Principles, Criteria and Indicators

The PCI of the RSPO ISH Standard should be read and used in conjunction with tools, resources as well as with the guidance provided further in this document in Section<sup>2</sup>.

#### 3.1.2 Smallholder Declaration

Within the PCI, several references are made to a Smallholder Declaration. This refers to a short and simple, non-legally binding statement that the group manager will present to smallholders joining or forming a group. The content and intent of the document will be explained to the smallholders prior to requiring any signature (or thumbprint) and commitment to the content of the statement. As part of the Eligibility phase, every smallholder will need to sign a Smallholder Declaration (see indicator 1.1 E and Annex 2). The Smallholder Declaration is part of the normative requirements of the Standard.

The objective of the Smallholder Declaration is to:

**1** Ensure smallholders understand their commitments under certification of the RSPO ISH Standard.

#### (2)

Obtain relevant data from smallholders relating to their existing plots and plans.



Communicate the benefits smallholders will receive by joining the RSPO ISH Standard.

<sup>2</sup> The final version of the document will also include guidance for individual group members and group managers to be added in Section 4 and 5



#### 03 NORMATIVE REQUIREMENTS OF THE RSPO INDEPENDENT SMALLHOLDER STANDARD

#### 3.1.3 Skipping indicators that are not applicable

The PCI table defines six instances where criteria or indicators may be skipped if the smallholder can demonstrate that these do not apply. For example, if a smallholder does not intend to expand their plots or plant any new oil palm, certain criteria specific to new plantings do not apply and thus may be skipped. These are clearly marked in the table. Please note that none of the Eligibility indicators can be skipped.



This icon refers to sections that can be skipped

#### 3.1.4 Support for smallholders

#### Training needs:

Training and support for smallholders and group managers is a fundamental component of the RSPO ISH Standard. The exact type of training required will vary and depend on the individual smallholder's needs. It falls under the responsibility of the group manager to ensure smallholders have access to the training. Accordingly, the group manager will assess training needs of group members during entry.

The RSPO ISH Standard is designed with the assumption that not all smallholders have the capacity and resources to comply with all indicators upon entry (Eligibility phase). Within the phased approach, the RSPO ISH Standard presents a substantial training component (generally in Milestone A) presented as indicators that require smallholders to receive training. Not all smallholders require participation in all trainings, compliance with indicators that refer to training will depend on the level of capacity and support needs of group members.

#### Sources of training:

There are multiple sources of training material made available by the RSPO for trainers, group managers and group members. Training content ranges from the formation of groups, and meeting technical requirements such as pesticide use, to templates to support with record keeping and to identify precautionary practices in protection of areas of High Conservation Value (HCV).

Please see [https://www.rspo.org/smallholders/smallholders-key-documents] for a complete list of tools and training materials available for smallholders and group managers.



#### Sources of training materials for group managers and smallholders

The **RSPO Smallholder Trainer Academy** provides a series of training modules for group managers and smallholders through a 'Train the Trainer' approach. The training modules that will be available through the Smallholder Trainer Academy are thus specifically tailored to trainers (which can include group managers) rather than the smallholders themselves.

**RSPO** is also developing tools and resources (templates, guidelines, etc.) to further support and direct the smallholders and smallholder groups toward progress and becoming fully compliant. These will be related to documentation and meeting particular technical requirements. Examples of topics where training materials, tools and guidelines will be provided including and are not limited to; peat drainability assessments, pesticide use and storage, and FPIC for smallholders.

RSPO also provides training and tools specifically to ensure that group managers are equipped to conduct the tasks that are expected of them. Examples of tools and training that will be available for group managers include training on the HCV application for smallholders, training on the Smallholder Declaration, and templates for group Internal Control Systems (ICS).

The **RSPO Smallholder Support Fund (RSSF)** provides financial support to group managers and its members. Additionally, in alignment with the RSPO Smallholder Strategy, further support either in the form of technical capacity and the provision of tools and guidance, or financial support, will also be provided through RSSF to the group manager and its members. This includes financial resources for the first audit to assess eligibility.

#### NORMATIVE REQUIREMENTS OF THE RSPO INDEPENDENT SMALLHOLDER STANDARD

#### **Delivery of training**

Training materials may be provided with support from mills (and further downstream buyers) as defined by Principle 5 of the RSPO P&C 2018 or as part of the RSPO Smallholder Trainer Academy.

#### 3.1.5 Gender inclusivity

As reflected in the P&C 2018 and in alignment with the RSPO Theory of Change, that work towards the goal for the protection of human rights, respected and remedied, the RSPO ISH Standard mandates practices that are gender inclusive. This refers to the provision of equal rights, responsibilities and opportunities for all regardless of gender, sexual orientation and gender identity including men, women, girls and boys, and other gender identities as described by the individual. This principle should be applied to all smallholders, and group managers particularly when in relation to labour practices and the treatment of workers.

Within the RSPO ISH Standard, and in particular within the PCI, whenever the term smallholder, farmer, group manager or worker appears, this term can represent a woman or a man and is not subjected to any specific gender identity.

#### 3.1.6 Additional considerations

Unless otherwise specified, 'Smallholder' refers to individual smallholders that form part of a group.

For the purposes of non-conformities, there is no distinction among the indicators, e.g. no designation of critical versus non-critical indicators.





## **PROSPERITY** Competitive, resilient, and sustainable sector.

# Principle

Optimise productivity, efficiency, positive impacts and resilience

Implement professional and transparent operations to secure sustainable livelihood improvements.



RSPO Independent Smallholder Standard 27 Indonesia National Interpretation

## 03 NORMATIVE REQUIREMENTS OF THE RSPO INDEPENDENT SMALLHOLDER STANDARD

Criteria	Indicators		
	Eligibility (E)	Milestone A (MS A)	Milestone B (MS B)
1.1 Smallholders establish a legal entity that has the organisational capacity to comply with the RSPO ISH Standard.	<ul> <li>1.1 E</li> <li>Legally registered entities have documented evidence to include:</li> <li>1. Legal formation (as per country requirements)</li> <li>2. Fair and transparent decision making and governance</li> <li>3. Additional documents per requirements for Group Formation and Management.</li> <li>4. Signed or thumb printed Smallholder Declaration from all smallholder members (Reference Annex 2).</li> </ul>	1.1 MS A Group manager and group members have an Internal Control System (ICS) that meets all the ICS Eligibility and MS A requirements (section 3.2 below) and complete training on oil palm pricing mechanisms, financial management, and best practices for smallholder organisations as well as socialising the mechanism at which pricing is set for smallholder organisations.	<ul> <li>1.1 MS B</li> <li>Smallholder groups are operating in accordance to best management practices for groups, including:</li> <li>Fair and transparent decision-making and governance</li> <li>Sustainable financial management.</li> </ul>



#### Note 1.1E

The legal formation of an organisation refers to the relevant applicable laws and regulations (e.g. Smallholder Group Federations, Village-Owned Enterprises (Bumdes), Cooperatives, Associations, Trade Entities, and Farmer Groups). In order to proceed to Eligibility, the minimum legal requirements is a Notarial Deed that is registered at the Ministry of Law and Human Rights.

#### Note 1.1MS A

In Indonesia, the mechanism at which the pricing is set, does not necessarily refer to the regulations and formulas for setting the FFB price, as that falls within the government's authority.

The socialisation for the mechanism at which the pricing is set, is meant to provide a guidance on components that affect FFB price such as 1) fruit quality, 2) year of planting, 3) trash content, etc.



### NORMATIVE REQUIREMENTS OF THE RSPO INDEPENDENT SMALLHOLDER STANDARD

Criteria		Indicators	
	Eligibility (E)	Milestone A (MS A)	Milestone B (MS B)
1.2 Smallholders have the capacity to effectively manage their farm.	NA.	<b>1.2 MS A</b> Smallholders complete training on farm business operations, monitoring and planning. The training includes capacity building on record keeping for production, including inputs and yields, transactions, and variety.	<b>1.2 MS B</b> Smallholders are managing their farms effectively and maintain records of production and transaction data of all FFB sales.
1.3 Smallholders implement good agricultural practices (GAP) on their farms.	1.3 E Smallholders commit to implementing good agricultural practices on their farms. (reference Smallholder Declaration, 1.1.E, Annex 2).	<b>1.3 MS A</b> Smallholders complete training on GAP.	<b>1.3 MS B</b> Smallholders have adopted GAP on their farms and are tracking productivity through, but not limited to, records of FFB sales.





## PEOPLE

Sustainable livelihoods and poverty reduction. Human rights protected, respected and remedied.

#### Principle



**Ensure legality, respect for land rights and community wellbeing** *Comply with the law and respect communities' rights.* 

RSPO Independent Smallholder Standard Indonesia National Interpretation



### NORMATIVE REQUIREMENTS OF THE RSPO INDEPENDENT SMALLHOLDER STANDARD

Criteria	Indicators		
	Eligibility (E)	Milestone A (MS A)	Milestone B (MS B)
2.1	2.1 E	2.1 MS A	2.1 MS B
Smallholders have	Smallholders provide	Smallholders can	Smallholders plots
legal or customary	the coordinates or	demonstrate legal	are clearly and visibly
rights to use the	maps of their plots	ownership or native	demarcated and
land in accordance	and evidence of	and/or customary	maintained, and the
with national and	ownership, or rights	rights to use the land	smallholders are
local laws, and	to use the land.	or demonstrate that	operating only within
customary practices.	(reference Indicator	they are in the	these boundaries.
	1.1.E, Annex 2).	process of	
		legalisation of that	
		right.	
••••••	•••••••••••••••••••••••••••••••••••••••	•••••••••••••••••••••••••••••••••••••••	••••••••••••••••••

#### Note 2.1. MSA

Note 2.1. MSA Evidence on land ownership may be in the form of a Land Ownership Certificate(SHM), Sporadic Land Registration (Sporadik), Statement of Land Rights (SPH), Statement of Land Ownership (SKT), Statement of Traditional Land Ownership (SKT-A), Statement of Land Compensation (SKGR), Unofficial Statement of Land Ownership (Girik), Statement of Land Ownership for Taxation under Dutch Occupation (Letter-C), or Statement of Grant (Surat Hibah), or any other forms of land ownership document. Taking into account the diverse land certificates that smallholders may hold, legal evidence of land ownership must refer to the legalisation by relevant local government or customary institutions.

Independent smallholders are encouraged to increase their legality status of their land by having a plan towards applying for a SHM and a plan for registering their Plantation Business (STDB/Surat Tanda Daftar Usaha Budidaya Perkebunan) as well as a plan toward applying Surat Pernyataan Pengelolaan Lingkungan/ SPPL (Declaration Letter to Manage Environment). A STDB can be registered with the relevant District Head/Mayor or authorised Government (Minister of Agriculture Regulation No. 98/2013 regarding Guidance on Plantation Business Licences). A SPPL can be applied to the relevant Office (Government Regulation No. 22 Year 2021).



Criteria	Indicators		
	Eligibility (E)	Milestone A (MS A)	Milestone B (MS B)
2.2	2.2 E	2.2 MS A	2.2 MS B
Smallholders have	For existing plots,	Same as Eligibility.	Same as Eligiblity.
not acquired lands	smallholders can		
from indigenous	demonstrate that		
peoples, local	they have not		
communities or	acquired land		
other users without	without FPIC of		
their free, prior and	indigenous peoples,		
informed consent	local communities or		
(FPIC), based on a	other users		
simplified FPIC	(reference Indicator		
approach.	1.1.E, Annex 2).		

#### Note on 2.2.E

For the first time, Free, Prior and Informed Consent (FPIC) is applicable under the RSPO Independent Smallholder (ISH) Standard and RSPO is developing a simplified FPIC guide for independent smallholders. Pending the finalisation of the simplified FPIC, fulfilling Indicator 2.2 E must refer to the Generic 2015 FPIC with relevant restrictions in place for meeting 2.2.E Indicators. This includes only matters under point 4 of Indicator 1.1. E and point D9 of Appendix 2.

Independent smallholders will sign a smallholder declaration covering information on the history of their land acquisition and land clearing (see Annex 3).



### NORMATIVE REQUIREMENTS OF THE RSPO INDEPENDENT SMALLHOLDER STANDARD

Criteria	Indicators		
	Eligibility (E)	Milestone A (MS A)	Milestone B (MS B)
2.3	2.3 E	2.3 MS A	2.3 MS B
The right to use the	Smallholders declare	There is an absence	Same as Milestone A.
land is not disputed	any existing disputes	of disputes among	
by indigenous	on the land, commit	indigenous peoples,	
peoples, local	to resolving said	local communities or	
communities or	disputes and provide	other users,	
other users.	information on the	regarding land,	
	current status of	resource-use and	
	those disputes (if	access rights; or	
	any). (Reference	where there is a	
	Indicators 1.1.E,	dispute, dispute	
	Annex 2).	resolution processes	
		are implemented and	
		the process is	
		accepted by all	
		parties involved.	

#### Note on 2.3 E

Please complete the Form on the History of Land Tenure and Conflict Disclosure to comply with this Indicator. This is a part of Form 1 for fulfilling indicator 2.2.E.

#### Note on 2.3 MS-A

Please complete Annex 4 on Land Conflict Resolution Records to comply with this Indicator. (attached).



Indicators		
Eligibility (E)	Milestone A (MS A)	Milestone B (MS B)
2.4 E	2.4 MS A	2.4 MS B
Smallholder plots are	Same as Eligibility.	Same as Eligibility.
located outside of		
areas classified as		
national parks or		
protected areas as		
defined by national,		
regional or local law,		
or as specified in		
National		
Interpretations		
(Reference 1.1.E,		
Annex 2).		
	2.4 E Smallholder plots are located outside of areas classified as national parks or protected areas as defined by national, regional or local law, or as specified in National Interpretations (Reference 1.1.E,	2.4 E2.4 MS ASmallholder plots are located outside of areas classified as national parks or protected areas as defined by national, regional or local law, or as specified in National Interpretations (Reference 1.1.E,2.4 MS A

Criteria	Indicators		
	Eligibility (E)	Milestone A (MS A)	Milestone B (MS B)
Do any smallholders within the group have plans for new planting of oil palm? If none, SKIP.		Do any smallholders within the group have plans for new planting of oil palm? If none, SKIP.	Do any smallholders within the group have plans for new planting of oil palm? If none, SKIP
2.5 For new planting, smallholders do not clear or acquire any land without obtaining FPIC of indigenous peoples and/or local communities and/or other users, based on a simplified FPIC approach.	<b>2.5 E</b> For new oil palm planting, smallholders commit not to clear or acquire land from indigenous peoples, local communities, or other users without their FPIC, based on a simplified FPIC approach (reference 1.1.E, Annex 2).	<b>2.5 MS A</b> Smallholders complete training on how to conduct a simplified FPIC approach.	2.5 MS B Based on a simplified FPIC approach, smallholders jointly agree on a plan with the affected indigenous peoples and/or local communities and/or other rights holders, including vulnerable groups, for new oil palm developments, if these involve land-use change.

### Note on 2.5. MS-A

03

While the simplified FPIC guide that is being developed by RSPO, trainings to be delivered to independent smallholders should include phases in the FPIC in relation to fulfilling Indicator 2.1.E, 2.2.E and 2.3.E (on the History of Land Tenure and Conflict Disclosure and the Land Conflict Resolution Records).





## PEOPLE

Sustainable livelihoods and poverty reduction. Human rights protected, respected and remedied.

# Principle

Respect human rights, including workers' rights and conditions

Safeguard human rights and protect workers' rights, ensuring safe and decent working conditions.



Criteria		Indicators	
	Eligibility (E)	Milestone A (MS A)	Milestone B (MS B)
3.1 There is no use of forced labour.	<ul> <li><b>3.1 E</b></li> <li>Smallholders commit to no use of forced labour and ensure that any use of forced labour on the farm is terminated at Eligibility.</li> <li>They provide information on the source of labour, including family members, working on the farm and hired labour including contract workers (refer to Annex 2 1.1.E,).</li> </ul>	<ul> <li>3.1 MS A</li> <li>Smallholders</li> <li>complete training on</li> <li>free and fair labour</li> <li>and implement</li> <li>measures to ensure</li> <li>that all work is</li> <li>voluntary, and the</li> <li>following practices</li> <li>are prohibited:</li> <li>Retention of identity documents including but not limited to passports;</li> <li>Payment of recruitment fees by workers;</li> <li>Contract substitution;</li> <li>Involuntary overtime;</li> <li>Lack of freedom of workers to resign;</li> <li>Penalty for termination of employment;</li> <li>Debt bondage;</li> <li>Withholding of wages.</li> </ul>	<b>3.1 MS B</b> Workers on the farm, including their families, have unrestricted access to their identity documents, have freedom of movement and can declare that their employment is freely chosen.



#### Note on 3.1.E:

Information regarding worker sourcing may be communicated verbally or using template for the Registry of Workers (Annex 5)

Criteria		Indicators	
	Eligibility (E)	Milestone A (MS A)	Milestone B (MS B)
3.2	3.2 E	3.2 MS A	3.2 MS B
Children are not	Smallholders are	Group managers and	Same as Milestone A.
employed or	aware of what	smallholders	
exploited. Work by	defines child labour	implement measures	
children is	and ensure that any	to protect children as	
acceptable on family	child labour in farm	follows:	
farms, under adult supervision and	operations is terminated at	1. There are no	
when not interfering	Eligibility.	workers on	
with education	0 ,	smallholder farms	
programmes.	Awareness of child labour and	under the age of 18	
Children are not exposed to hazardous working conditions.	<ul> <li>commitment to no child labour includes:</li> <li>1. Compliance with the minimum age of workers at 18 years old</li> <li>2. Not exposing children to hazardous work.</li> <li>3. Providing adult supervision of children working on the farm.</li> </ul>	<ol> <li>Children are only permitted to help on family farms and are not permitted to perform hazardous work that may be physically or mentally harmfull and that may intervene with the educational activities at school</li> </ol>	



Criteria	Indicators		
	Eligibility (E)	Milestone A (MS A)	Milestone B (MS B)
	4. Ensuring the practice of children's right to education is unrestricted and respected (reference 1.1.E, Annex 2).	<ol> <li>If young workers are employed, their work is not mentally or physically harmful and does not interfere with their schooling, if applicable. (Young workers are not permitted in Indonesia)</li> </ol>	

### Note on 3.2.E

Only the landowner's children or children who share a direct kinship and live with the landowner are allowed to help at the farm. The children being on the farm is in the context for helping their own family. Workers' children are not permitted to help at the landowner's farm.

#### Note on 3.2. MS-A

Law 13 of 2003 on Manpower, Law 35 of 2014 on Child Protection, Presidential Decree No. 59/2020 on National Action Plan for Elimination of the Worst Form of Child Labour, mandates a roadmap for strategic and large-scale business development towards a child labour-free Indonesia. Based on the 2020-2022 Roadmap, no children under age 18 shall be employed in agricultural and plantation sectors.



Criteria	Indicators		
	Eligibility (E)	Milestone A (MS A)	Milestone B (MS B)
Are there workers on the farm? If no, SKIP			
3.3	3.3 E	3.3 MS A	3.3 MS B
Workers' pay	Smallholders commit	Workers receive	Workers receive
complies with	to pay workers	payments as	payments as
minimum legal	according to at least	expected and agreed	expected and agreed
requirements,	equal to the	in accordance with at	in accordance with at
mandatory industry	Minimum Wage	least the legal	least the legal
standards as defined	based on the	minimum wage rate	minimum wage rate
by national law or	smallholder's	(excluding overtime	(excluding overtime
collective	location as applicable	premiums) and	premiums) and
bargaining,	by law (reference	without	without
whichever takes	1.1.E and Annex 2).	discrimination	discrimination
priority in local		against vulnerable	against vulnerable
regulations.		groups, including women.	groups, including women.
			Same as MS. A

### Note on 3.3.E

The calculation to pay the minimum wage based on working hours refers to Government Regulations (PP) No. 36 Year 2021 on Wage, Article 16 Sub Article 4 4 Wage Formula.



Criteria	Indicators		
	Eligibility (E)	Milestone A (MS A)	Milestone B (MS B)
Are there workers on the farm? If no, SKIP			
3.4	3.4 E	3.4 MS A	3.4 MS B
Workers understand	Smallholders commit	Smallholders	Workers are aware of
their rights and	to respect the rights	complete training on	and have access to
freedom to file a	of workers to file a	workers' rights to file	an effective means
complaint/grievance	complaint/grievance	a complaint/	for filing a complaint/
to group manager or	(reference 1.1.E,	grievance and	grievance.
relevant third parties,	Annex 2).	communicate to	
including RSPO.		workers the means to	
		file a complaint/	
		grievance.	



Criteria		Indicators	
	Eligibility (E)	Milestone A (MS A)	Milestone B (MS B)
3.5 Working conditions and facilities are safe and meet minimum legal requirements.	S.5 E Smallholders commit to providing safe working conditions and facilities (reference 1.1.E, Annex 2).	<b>3.5 MS A</b> Smallholders, workers, and family members who work at the farm complete training and are aware of health and safety risks associated with farm work, (including that of pesticide use) and how to mitigate them.	<ul> <li>3.5 MS B</li> <li>Workers, including smallholder family members, have access to safe</li> <li>working conditions and amenities that include:</li> <li>Safe and adequate housing, where applicable;</li> <li>Access to basic first aid supplies;</li> <li>Health and safety equipment, including minimum personal protective equipment (PPE) if appropriate for the type of work;</li> <li>Adequate drinking water;</li> <li>Access to toilets.</li> </ul>

### Note on 3.5 MS A

The smallholder, worker and family members of smallholders who work at the farm complete training and understand the health and safety risks associated with farm work, (including that of pesticide use and how to mitigate them).





Criteria	Indicators		
	Eligibility (E)	Milestone A (MS A)	Milestone B (MS B)
Are there workers on the farm? If no, SKIP			
3.6 There is no discrimination, harassment, or abuse on the farm.	<b>3.6 E</b> Smallholders commit to no discrimination, harassment or abuse on the farm (reference 1.1.E, Annex 2).	<b>3.6 MS A</b> Smallholders complete training on workplace discrimination, harassment and abuse and are aware of the need for a safe workspace.	<b>3.6 MS B</b> Workers freely express that they are working in a place that is free from discrimination, harassment or abuse.







# PLANET

Conserved, protected and enhanced ecosystems that provide for the next generation.

# Principle

Protect, conserve and enhance ecosystems and the environment

Protect the environment, conserve biodiversity, enhance ecosystems and ensure sustainable management of natural resources.



### Preamble

#### High Conservation Value (HCV) and High Carbon Stock (HCS) forests

This ISH Standard is pursuing the objective of the RSPO Smallholder Strategy to increase smallholder inclusion, prioritise improved practices that also benefit smallholder livelihoods, whilst also upholding the core sustainability requirements. This includes the protection of areas of HCV and HCS forests. The RSPO has developed a simplified HCV methodology for identifying, protecting and managing HCVs that provides guidance for both existing and new planting.

Aligned with the new HCS requirements in the RSPO P&C 2018, the RSPO, in consultation with the HCSA Steering Group, intends to develop a simplified combined HCV-HCS approach to identify and protect HCS forests. The simplified and combined HCV-HCS approach for independent smallholders will be open to public consultation and will be published no later than November 2020.

In the meantime, independent smallholders are not allowed to clear any primary forests, and/or any areas required to protect or enhance HCV and HCS forests, as committed by signing the Smallholder Declaration. Until the simplified combined HCV-HCS approach and tool for independent smallholders is available, new planting will only be permitted in low risk areas. The definition and procedure for identification of low risk areas will be defined by a Smallholder No Deforestation Task Force.

#### Remediation and Compensation Procedure (RaCP)

Remediation and compensation are required for any clearance since November 2005 without prior HCV assessment (see criterion 4.2) and any clearance since November 2019 without prior HCS assessment

The requirements as outlined in the RaCP (2015) is not fully applicable for independent smallholders. For independent smallholders, this RSPO ISH Standard is focused on developing an appropriate RaCP mechanism such as on-site remediation (with funding mechanisms to be determined) as this is contextually appropriate to the scale of independent smallholder production and enables independent smallholders to maximise positive environmental impact on-site. The requirement means that quantified liability is disclosed and assessed through a land use change analysis (LUCA) fully supported and funded by the RSPO Secretariat.

**Procedural Note:** The RaCP mechanism for independent smallholder will not be an obstacle to the independent smallholder certification process since it is not yet available.



Criteria	Indicators		
	Eligibility (E)	Milestone A (MS A)	Milestone B (MS B)
4.1 High Conservation Values (HCVs) on the smallholder plot or within the managed area and High Carbon Stock (HCS) forests identified after November 2019 using the simplified combined HCV-HCS approach, are managed to ensure that they are maintained and/or enhanced.	<b>4.1 E</b> Smallholders commit to protect HCVs and HCS forests through the precautionary practices approach (reference 1.1.E, Annex 2).	<ul> <li>4.1 MS A Smallholders complete training on and are aware of:</li> <li>the importance of maintaining and conserving HCVs and HCS forests</li> <li>human-wildlife conflict and mitigation efforts</li> <li>RTE species and important ecosystems.</li> </ul>	<b>4.1 MS B</b> Smallholders implement precautionary practices and manage and maintair RTE species, HCVs and HCS forests, where applicable.
4.2 Where the existing smallholder plot has been planted and cleared after November 2005 or is on an area identified as HCS forest after November 2019 up to the eligibility period, a RaCP process appropriate for smallholders based on Land Use Change Analysis (LUCA) will be applicable (reference preamble).	<b>4.2 E</b> Smallholders provide information on all smallholder plots converted and planted with oil palm after November 2005, through use of the simplified combined HCV-HCS approach for Smallholders (reference 1.1.E, Annex 2).	<b>4.2 MS A</b> Group members develop a plan to identify the maximum area for on-site remediation of HCVs lost since November 2005 and HCS forests lost since November 2019, through a participatory process and the plan is submitted to RSPO.	<b>4.2 MS B</b> An RSPO approved plan to remediate HCVs lost since November 2005 and HCS forests lost since November 2019 is implemented.

Criteria	Indicators		
	Eligibility (E)	Milestone A (MS A)	Milestone B (MS B)
			Do ony smallholdors
Do any smallholders within the group have plans for new planting of oil palm? If none, SKIP.		Do any smallholders within the group have plans for new planting of oil palm?	Do any smallholders within the group have plans for new planting of oil palm?
<ul> <li>4.3 New planting of independent smallholders, since November 2019:</li> <li>Do not replace any HCVs</li> <li>Do not replace any HCS forests as defined by the simplified combined HCV-HCS approach</li> <li>Are not on steep slopes (more than 22 degrees as in the National Interpretation)</li> </ul>	4.3 E Smallholders provide information on all planned new planting and commit to no new planting are on HCVs or HCS forests, on steep slopes (more than 22 degrees or as in the National Interpretation) or on peat (reference 1.1.E, Annex 2).	4.3 MS A Before any land preparation commences, group members develop an integrated management plan through a participatory approach to maintain or enhance HCVs as well as HCS forests identified after November 2019, as identified by the simplified combined HCV-HCS approach, before any land preparation	<b>4.3 MS B</b> Smallholders have an RSPO approved integrated management plan for their planned new planting and share a notice of this plan with those involved in the participatory mapping before any land preparation commences.



Criteria		Indicators	
	Eligibility (E)	Milestone A (MS A)	Milestone B (MS B)
in reference to			
Indonesian			
regulations (Minister			
of Agriculture No.			
47/2006 on Guide to			
Agriculture on			
Mountainous Areas).			
Slope must not be			
more than or equal			
to 40%.			
• Are not on peat			
areas of any			
depth.			
In reference to the			
definition of peat in			
Government			
Regulation No.			
57/206 on Peat			
Ecosystem			
Protection and			
Management			



Criteria	Indicators			
	Eligibility (E)	Milestone A (MS A)	Milestone B (MS B)	
Do any smallholders within the group have existing plots on peat? If no, SKIP				
4.4 Where smallholder plots exist on peat, subsidence and degradation of peat soils are minimised by use of best management practices.	4.4 E Group manager confirms presence of peat on existing plots within the group and smallholders on peat commit to using best management practices (BMPs), and minimising subsidence and degradation of peat soils (reference 1.1.E, Annex 2).	<b>4.4 MS A</b> Smallholders complete training on best management practices (BMPs) for peat. The group has an action plan to minimise risk of fire, to apply BMPs for planting on peat and manage water systems in the certification unit.	<b>4.4 MS B</b> Smallholders implement the group's action plan based on BMPs, including fire and water management, and monitoring of subsidence rate for existing planting on peat.	

### Note on 4.4. MS B

A simplified Guide to Peat Management is being developed by RSPO. In the meantime, guidance for monitoring peat subsidence can refer to the smallholder's own group procedure or standard. Additionally, the Group can refer to the Ministry of Environment and Forestry (LHK) No. 15 Year 2017 and General Directorate PPKL Regulation Regulation No. 3 Year 2019 on Guidance to Monitor Water Table Levels and Peat Subsidence on Community Land in Peat Ecosystems.



Criteria	Indicators				
	Eligibility (E)	Milestone A (MS A)	Milestone B (MS B)		
Do any smallholders within the group					
have plans for					
replanting plots that					
are located on peat?					
If no, SKIP.					
4.5	4.5 E	4.5 MS A	4.5 MS B		
Plots on peat are	Smallholders commit	Smallholders with	Prior to replanting on		
replanted only on	to provide	plots on peat	peat, smallholders		
areas with low risk	information on all	complete training on	complete a risk		
of flooding or saline	plans for replanting	identification of	assessment related		
intrusion as	and commit that	future risks of	to flooding or saline		
demonstrated by a	replanting will only	flooding or saline	intrusion and, where		
risk assessment.	be in areas with low	intrusion, and	there is high risk,		
	risk of flooding or	alternate land	present a plan that		
	saline intrusion	development	includes alternate		
	(reference 1.1.E,	strategies.	land development		
	Annex 2).		strategies, preferencing		
			alternative livelihood		

planning.

### Note on 4.5 E

RSPO will provide a template for a simplified seawater intrusion assessment that can be used by independent smallholders. The requirements for the assessment will be applied once the guidance and template are published. In addition to that, the Group can refer to Minister of Environment and Forest (LHK) No. 15 Year 2017 and General Directorate PPKL Regulation on Guidance to Monitor Water Table Level and Peat Subsidence on Community Land in Peat Ecosystems.

Criteria		Indicators	
	Eligibility (E)	Milestone A (MS A)	Milestone B (MS B)
4.6	4.6 E	4.6 MS A	4.6 MS B
Fire is not used on	Smallholders commit	There is no physical	Smallholders do not
the oil palm plot for	to no burning for	evidence of new	use fire or practice
preparing land or for	preparing land or for	burning (after	burning for land
pest control, nor	pest control, nor	eligibility) for land	preparation, waste
open fire for waste	open fire for waste	preparation for oil	management or pest
management on the	management. Group	palm by smallholders.	control on the farm.
farm.	manager records evidence of prior burning of members joining the group (reference 1.1.E, Annex 2).	<ul> <li>Smallholders</li> <li>complete training on and are aware of:</li> <li>alternatives to fire for land preparation and farm waste management (where appropriate and possible)</li> <li>alternatives to fire for pest control</li> <li>fire prevention and how to respond to and manage fires in their community and village.</li> </ul>	For pest control, fire may be used only in exceptional circumstances i.e. where no other effective measures exist and with prior approval from the relevant authorities



### Note on 4.6 MS-A

In managing Hazardous and Toxic Material (B3) waste, smallholder should refer to Government Regulation No. 101/2014, Ministry of Environment and Forestry (LHK) Regulation No. 12 Year 2020 and Government Regulation (PP) No 22 Year 2021. The smallholder is encouraged to cooperate with other parties/companies for collecting hazardous waste. If there is no other party available, the smallholders can propose to get approvals for re-utilisation and burial of hazardous waste from the authorized office/relevant authority. However, if there are no hazardous waste collecting companies in the area where the smallholder operates, the smallholder may reuse the hazardous waste packaging based on the Ministry of Environment and Forestry Regulation (LHK) No. 12/2020.The technical procedure for re-utilisation of hazardous waste packaging can be further guided in group SOP.

#### Note on 4.6. MS. B:

"Relevant Authorities" refer to Government Regulation No. 4/2001 on the use of fire in a limited manner based on the regional boundary. If this occurs at district level, the relevant authority will be the district head and the relevant offices (District Environmental Agency/ BLHD and Plantation Office).



Criteria	Indicators		
	Eligibility (E)	Milestone A (MS A)	Milestone B (MS B)
4.7	4.7 E	4.7 MS A	4.7 MS B
Riparian buffer	Group manager	Smallholders	Smallholders
zones are identified	identifies riparian	complete training on	maintain and/or
and managed to	buffer zones within	and are aware of	enhance riparian
ensure they are	the group and	riparian buffer zone	buffer zone areas.
maintained and/or	smallholders commit	management, and	
enhanced.	to no new planting in	the group has an	
	riparian zones	action plan to	
	(reference 1.1.E,	maintain and/or	
	Annex 2).	enhance riparian	
		buffer zones.	
		••••••	





Eligibility (E)Milestone A (MS A)Milestone B (MS B)4.84.8 ESmallholdersSmallholdersSmallholdersin ways that do not endanger the health of workers, family, communities or the environmentSmalls (S a) paraquat and paraquat and (Cass 1A or 1B and those listed by the Stockholm or NoterticidesSmalls (S a) paraguat and usage, awareness on usage, awareness on usage, awareness on workers, family, Class 1A or 1B and those listed by the Stockholm or NoterticidesSmallholders usage, awareness on usage, awareness on use of pesticides by women and young workers, family, communities or the provicing is the stockholm or those listed by the purchasing these pesticidesSmallholders usage, awareness on workers, family, usage, awareness on workers, family, those listed by the provicing is the stockholm or the group manager to keep pesticide pesticide pesticide pesticide pesticide pesticideSmallholders usage, awareness on workers, family, usage, awareness on workers, family, the group manager to keep pesticide pe	Criteria	Indicators		
Pesticides are used in ways that do not endanger the health of workers, family, communities or the environmentSmallholders commit to phase out paraquat and paraquat and pesticidesSmallholders complete training on BMPs for pesticides including pesticide usage, awareness on risks for pregnant and breastfeeding workers; storage and Conventions by:Smallholders implement BMPs for all pesticide use, including prohibiting use of pesticides by pregnant and breastfeeding workers; storage and conventions by:Smallholders implement BMPs for all pesticide usage, awareness on risks for pregnant and breastfeeding workers; storage and conventions by:Smallholders implement BMPs for all pesticide use, including prohibiting use of pesticides by pregnant and breastfeeding workers; storage and conventions by:Smallholders implement BMPs for all pesticide women and young workers; and exclusion of paraquat and pesticides listed by WHO Class 1A or 1B, or those listed by the Stockholm or Rotterdam conventions (and in compliance with 3.5).Smallholders implement BMPs for all pesticides when authorised by relevant authorities for pest outbreaks.•providing information for the group manager to keep record of pesticide purchase and use (reference 1.1.E,SmallholdersSmallholders		Eligibility (E)	Milestone A (MS A)	Milestone B (MS B)
	Pesticides are used in ways that do not endanger the health of workers, family, communities or the	<ul> <li>Smallholders commit</li> <li>to phase out</li> <li>paraquat and</li> <li>pesticides</li> <li>categorised as WHO</li> <li>Class 1A or 1B and</li> <li>those listed by the</li> <li>Stockholm or</li> <li>Rotterdam</li> <li>Conventions by:</li> <li>immediately stop</li> <li>purchasing these</li> <li>pesticides</li> <li>phasing out use of</li> <li>remaining stock</li> <li>by MS A</li> <li>providing</li> <li>information for</li> <li>the group</li> <li>manager to keep</li> <li>record of</li> <li>pesticide</li> <li>purchase and use</li> <li>(reference 1.1.E,</li> </ul>	Smallholders complete training on BMPs for pesticides including pesticide usage, awareness on risks for pregnant and breastfeeding women and young workers; storage and disposal; paraquat and pesticides listed by WHO Class 1A or 1B, the Stockholm or Rotterdam Conventions (and in	Smallholders implement BMPs for all pesticide use, including prohibiting use of pesticides by pregnant and breastfeeding women and young workers, and exclusion of paraquat and pesticides that are categorised as WHO Class 1A or 1B, or those listed by the Stockholm or Rotterdam Conventions, unless when authorised by relevant authorities

### Note on 4.8 MS B

The relevant authority in this context is The Commission of Fertiliser and Pesticide Monitoring at District or department office that handles plantation issues.



Criteria		Indicators		
	Eligibility (E)	Milestone A (MS A)	Milestone B (MS B)	
4.9 The group and smallholders manage pests, diseases, weeds and invasive introduced species using appropriate techniques, including but not limited to Integrated Pest Management	NA.	4.9 MS A Smallholders complete training on and are aware of BMPs, including, but not limited to safe chemical use, IPM, weed and invasive species management.	<b>4.9 MS B</b> The group and smallholders maximise use of IPM approaches to minimise use of pesticides and herbicides on their farm.	
including but not limited to Integrated		species management.	farm.	



## **3.2 The Internal Control System Requirements for Smallholder Groups**

As referenced in the Section 3 introduction, the RSPO ISH Standard consists of two normative components. The table below presents the criteria and indicators for Internal Control Systems (ICS) for group formation and management. It is the responsibility of the group manager that all systems laid out in the indicators are complied with at each phase (Eligibility, Milestone A and Milestone B).

### 3.2.1 Support for group managers to form a group

RSPO recognises that the formation of smallholder groups is an essential step towards certification. In order to be able to generate benefits and claim credits as a group, minimum requirements of group formation should be in place. These are included as Eligibility indicators in the table below.

Amongst other support mechanisms, through the RSPO Smallholder Trainer Academy, the RSPO provides capacity building programmes which include trainings on group formation and group strengthening.

Interna	l Control System requir	ements for smallholde	er groups
Criteria and Indicators	Eligibility (E)	Milestone A (MS A)	Milestone B (MS B)
A – ICS: Group entity	and group managemer	nt requirements	
A1 The group demonstrates that they are legally	<b>A1.1 E</b> The group has appointed a group manager.	A1.1 MS A Same as Eligibility.	<b>A1.1 MS B</b> Same as Eligibility.
formed.		A1.2 MS A Same as Eligibility.	
	A1.3 E The group has membership requirements.	A1.3 MS A Same as Eligibility.	
	A1.4 E All members have signed and acknowledged membership requirements.	demonstrate	



Interna	l Control System requir	ements for smallholde	r groups
Criteria and Indicators	Eligibility (E)	Milestone A (MS A)	Milestone B (MS B)
A – ICS: Group entity	and group managemer	nt requirements	
A2 The group manager is responsible for managing the group for certification.	<b>A2.1 E</b> The group manager has planned for the implementation of the ICS.	A2.1 MS A The group manager can demonstrate compliance of the ICS by individual members.	Same as A2.1 MS A
	A2.2 E The group manager demonstrates understanding of the RSPO ISH Standard, and related topics and has sufficient resources to manage the group.	<b>A2.2 MS A</b> The group manager can demonstrate capacity to manage and operate the ISH Standard and certification requirements.	Same as A2.2 MS A
	A2.3 E A group annual training plan is available covering the RSPO ISH Standard, group management (which includes group objectives, structure, relevant procedures and the certification process) and other topics as outlined in the ISH Standard.	<b>A2.3 MS A</b> The group manager implements a phased approach to ensure members have progressively attended training on the ISH Standard, group management and other topics as outlined in the ISH Standard according to the group annual training plan.	A2.3 MS B All members attended training and can demonstrate understanding of the ISH Standard, group management and certification requirements including awareness on BMPs, HCV, environmental protection, social welfare of workers and business operations.

\_

**B** – ICS: Policies and management



Interna	Internal Control System requirements for smallholder groups			
Criteria and	Eligibility (E)	Milestone A (MS A)	Milestone B (MS B)	
Indicators				
B1	B1.1 E	B1.1 MS A	B1.1 MS B	
The group ICS	A group ICS is	The ICS is	The ICS is	
contains	available for	implemented and an	implemented and an	
documented policies	operational	internal audit is	annual internal audit	
and procedures for	management	conducted for at	of the group is	
operational	including procedures	least half of the	conducted for all	
management.	of expulsion and sanctions for members who fail to comply, and a procedure to conduct internal audits.	group members and all audit findings are closed.	group members and all audit findings are resolved.	
C – ICS: Group busine	<b>B1.2 E</b> Basic information, farm information, production data, legal documentation of group members and signed Smallholder Declarations are available to the group manager.	Same as B1.2.E	Same as B1.2.E	

#### C – ICS: Group business planning



Internal Control System requirements for smallholder groups				
Criteria and	Eligibility (E)	Milestone A (MS A)	Milestone B (MS B)	
Indicators				
C1 The group has a business plan prepared with the participation and contributions of all group members.	<ul> <li>C1.1 E <ul> <li>An annual group</li> <li>business plan is</li> <li>available, which</li> <li>includes:</li> </ul> </li> <li>production and income forecasting based on historical records</li> <li>plans for expansion.</li> </ul>	<b>C1.1 MS A</b> The group business plan is implemented and reviewed at least annually.	<b>C1.1 MS B</b> The group demonstrates financial stability and growth and is able to support itself financially.	
C2 The ICS of the group is integrated with the group's management plan.	<ul> <li>C.2.1 E A group management plan is available, which includes:</li> <li>training/capacity building plans to improve productivity of group members</li> <li>an approach to strengthen links within the supply chain</li> <li>plan for continuous improvement projects (i.e. on waste, soil, etc.), if any.</li> </ul>	management plan is implemented and reviewed at least annually.	<b>C2.1 MS B</b> The group manager demonstrates the group's compliance with this ISH Standard.	

Internal Control System requirements for smallholder groups			
Criteria and Indicators	Eligibility (E)	Milestone A (MS A)	Milestone B (MS B)
D1 The group has a procedure and system in place for the tracking of FFB.	<b>D1.1 E</b> Record sheets to track the annual production and sales of certified volumes, covering traceability of producers and/or traders are available.	<b>D1.1 MS A</b> Group manager maintains annual production records and sales of certified volumes.	<b>D1.1 MS B</b> Group manager maintains annual production records and sales of certified volumes of all FFB sources.
D2 The group documents and implements a system for the tracking of FFB.	NA.	<b>D2.1 MS A</b> The group manager maintains annual production data and sales of certified volumes through Book and Claim for the group based on actual receipts for and sales by all members.	<b>D2.1 MS B</b> The group manager maintains annual production data and sales of certified volumes through physical or Book and Claim for the group based on actual receipts and sales for all members and 100% of all certified volumes.

### D – ICS: Group trading system for certified volumes



Internal Control System requirements for smallholder groups				
Criteria and	Eligibility (E)	Milestone A (MS A)	Milestone B (MS B)	
Indicators				
D3	D3.1 E	D3.1 MS A	Same as D3.1 MS A	
The group has a	The group and group	The disbursement of		
procedure and	manager have agreed	premiums, including		
system for premium	on how the	price and timing of		
distribution.	premiums should be	the disbursement to		
	used and the	group members is		
	agreement is	clearly recorded.		
	recorded and			
	communicated to the			
	group members.			
	Prices, premiums,			
	and timing of			
	premium payment			
	are clearly			
	communicated and			
	transparent to all			
	group members.			
	Premiums disbursed			
	to members at all			
	stages are recorded			
	and the premiums			
	are paid in a timely			
	and convenient			
	manner.			

# 04

GUIDANCE FOR GROUP MANAGERS AND INDIVIDUAL GROUP MEMBERS

64 RSPO Independent Smallholde de indard Inconesia National Interpretation



### **1. GUIDANCE**

Guidance         Image: Prosperity Competitive, resilient, and sustainable sector         Principle 1 – Optimise productivity, efficiency, positive impacts and resilience         Implement professional and transparent operations to secure sustainable livelihood improvements.		
Indicator	Guidance for Group Manager	Guidance for Individual Member
Criterion 1.1 Smallholders establish a legal entity that has the organisational capacity to comply with the RSPO ISH Standard.		
1.1 E	<ul> <li>Register the group legally</li> <li>Maintain evidence about regular open communication with group members, to ensure members are aware of all communication and decisions that affect the group</li> <li>Ensure all group members are involved in decision- making process, taking into consideration gender inclusivity and, where available, maintain records of meetings and participants</li> </ul>	<ul> <li>Maintain regular communication with group manager (GM) on decisions and governance and any other updates pertaining to registration of their entity</li> <li>Participate in decision-making process</li> <li>Be aware of group registration process</li> <li>Have the right to receive a copy of the documents and records from the group manager</li> <li>Demonstrate an understanding of key elements of the Smallholder Declaration</li> </ul>



Indicator	Guidance for Group Manager	Guidance for Individual Member
Criterion 1.1 Smallhold comply with the RSPO	ders establish a legal entity that has Standard.	the organisational capacity to
1.1 E	<ul> <li>Prepare and maintain all documents required for group formation and management (this will vary according to national level legal requirements). Provide clarity that each member has the right to terminate the agreement</li> <li>Raise awareness amongst group members on the need to sign a Smallholder Declaration and clarify that it is the group member's obligation to comply and participate in group inspections and external audits</li> <li>Group manager uses existing Smallholder Declaration in Annex 2 or develops a new Smallholder Declaration based on the template in Annex 2</li> <li>ensuring all components in the template are included</li> <li>Provide basic training on the commitments in the Smallholder Declaration</li> </ul>	<ul> <li>Accept and sign the Smallholder Declaration</li> <li>Demonstrate an understanding that all questions related to group entity, structure and management can be referred to group manager</li> </ul>



Criterion 1.1 Smallhol comply with the RSPC	ders establish a legal entity that has	the organisational capacity to
comply with the NSPC		
1.1 E	<ul> <li>Ensure that group members understand and are aware of what they are committing to before signing the Smallholder Declaration</li> </ul>	
	<ul> <li>Collect signed or thumb printed Smallholder Declaration for each group member and keep it as a record</li> </ul>	
	<ul> <li>Provide a copy of the signed or thumb printed Smallholder Declaration to the group member</li> </ul>	
	• Inform group members that all requests for information related to entity and group formation are referred to group manager	
	<ul> <li>If the group manager is an assisting company, they should refer to P&amp;C 5.1.8 INA-NI-WG 2020</li> </ul>	
1.1 MS A	Group manager documents and implements the Internal Control System (ICS)	<ul> <li>Participate and complete training</li> </ul>
	• The ICS should comply with all the requirements as per ICS Eligibility and MS A	
	<ul> <li>Develop a group training plan with milestones and farm management plan</li> </ul>	



Indicator	Guidance for Group Manager	Guidance for Individual Member
Criterion 1.1 Smallhold comply with the RSPO 1.1 MS A	ders establish a legal entity that has ISH Standard. • Provide training in	the organisational capacity to
	<ul> <li>accordance with the training plans and ensure gender balanced participation</li> <li>Maintain evidence of training, including</li> </ul>	
	attendance list, photos, and training materials	
	<ul> <li>Support group members by providing templates and clear Standard Operating Procedures</li> </ul>	
1.1 MS B	<ul> <li>Document all decisions made by the group</li> <li>Ensure decisions made are in accordance with the group governance</li> <li>Maintain evidence about regular open communication with group members, to ensure members are aware of all decisions that affect the group</li> <li>Ensure all group members are involved in decision- making process, taking into consideration gender inclusivity and where available provide information on meetings and participants</li> </ul>	<ul> <li>Complete records and provide production data to GM, including total production, and estimate of annual production volumes</li> <li>Maintain records of finances related to farm operations based on the guidance given by the group manager, which can include information on sales, purchasing agricultural inputs, as well as other expenses that are relevant to the group</li> </ul>



Indicator	Guidance for Group Manager	Guidance for Individual Member
Criterion 1.1 Smallholders establish a legal entity that has the organisational capacity to comply with the RSPO ISH Standard.		
1.1 MS B	<ul> <li>Provide templates to group members to record, report, and maintain income, expenses, and investments in production practices for better management of finances relevant to farm operations</li> <li>Provide clear guidance to group members on which data they will need to store and record related to their financial management, as relevant for selling group level credits</li> <li>Develop a financial management plan, which includes current performance of the group and forecast</li> <li>Review financial performance of the group regularly to ensure financial sustainability of the group</li> </ul>	<ul> <li>Demonstrate an understanding of good practices related to financial management and which data to collect and record for the purposes of being a part of the group</li> </ul>
•••••		



Indicator	Guidance for Group Manager	Guidance for Individual Member
Criterion 1.2 Smallhold	ders have the capacity to effectively	manage their farm.
1.2 MS A	<ul> <li>The GM develops a continuous training plan based on Training Needs</li> </ul>	<ul> <li>Participate in trainings on farm business planning</li> <li>Implement farm management</li> </ul>
	<ul> <li>Analysis (TNA) of group members</li> <li>Train group members in accordance with the training plan, including the records they need to</li> </ul>	plans and keep records on production and inputs used
		<ul> <li>Keep records on sales and volumes of FFB under Eligibility, Milestone A, and Milestone B</li> </ul>
	maintain on inputs used and on yields	• Comply with all practices as per the group policy and
	Ensure all group members     have been trained and     maintain evidence of	<ul><li>agreed practices</li><li>Demonstrate an</li></ul>
	training (attendance, understanding of training	understanding of training and show ability to maintain data
• Ensure that the female group members receive equal and adequate training and are given the opportunity to clarify any uncertainties		



Indicator	Guidance for Group Manager	Guidance for Individual Member
Criterion 1.2 Smallhol	ders have the capacity to effectively	manage their farm.
1.2 MS A	<ul> <li>Train group members on how to document their:</li> </ul>	
	- FFB production and sales	
	- Inputs	
	- Yields	
	<ul> <li>Documentation for production shall include (only for certified FFB):</li> </ul>	
	- Invoices and receipts (purchase and sale)	
	- Information on transport (i.e. registration number/ number plate)	
	- The relevant group members' group identification number	
	- Classification of the FFB sold (i.e. RSPO certified or not), FFB volume, and destination	
	- Information of FFB price	
	Copies of all documentation and records to be kept for 5 years	



Indicator	Guidance for Group Manager	Guidance for Individual Member
Criterion 1.2 Smallhold	ders have the capacity to effectively	manage their farm.
1.2 MS B	<ul> <li>Ensure farm management plan is implemented</li> <li>Ensure records of production and FFB sales are maintained by all group members</li> <li>Maintain the consolidated production and sales of the group at least quarterly</li> <li>Ensure FFB sales and credit sales of the group are reported in the RSPO IT platform</li> </ul>	<ul> <li>Implement approved farm management plan</li> <li>(As per 1.1 MS B) Complete records and provide production data to GM, including total production area, monthly production, and estimate of annual production volumes</li> <li>Demonstrate an understanding of agreed practices and type of records related to group management and commitments that need to be kept</li> </ul>
Criterion 1.3 Smallhold	l ders implement good agricultural pr	ractices (GAP) on their farms.
1.3 E	<ul> <li>Ensure group members understand the need to adopt GAP as stated in the Smallholder Declaration</li> </ul>	<ul> <li>Demonstrate good understanding of the commitment to implement GAP</li> </ul>
1.3 MS A	<ul> <li>Incorporate GAP into group training plans and ensure training plans and ensure timely execution</li> <li>Ensure training plan is executed as per schedule</li> <li>Inform group members on any new GAP available, and incorporate the same into training plan</li> <li>Ensure all members have been trained on GAP</li> </ul>	<ul> <li>Participate in training on GAP and demonstrate awareness on GAP</li> <li>Continually improve practices, based on any new GAP made available</li> </ul>



Indicator	Guidance for Group Manager	Guidance for Individual Member
Criterion 1.3 Smallhold	ders implement good agricultural pr	ractices (GAP) on their farms.
1.3 MS B	<ul> <li>Verify that GAP are understood and implemented by group members</li> <li>Monitor and review the effectiveness of GAP training, adjusting plans accordingly, as required, towards maintaining certification and improvements in production</li> <li>Maintain records of the purchases of FFB volumes and certified product of all members</li> </ul>	<ul> <li>Implement GAP on farms and provide feedback to GM on practices that are not possible to be implemented on the farm</li> <li>Maintain records as required and defined by GM to demonstrate impacts</li> <li>Maintain records of purchase invoices and payment slips related to Eligibility, Milestone A and Milestone B volumes of FFB</li> <li>Maintain records on yields</li> </ul>



Guidance

respected Principle 2 – Ensure I	le livelihoods & poverty reduction. & remedied .egality, Respect for Land Rights ar <i>and respect communities' rights</i> Guidance for Group Manager	
	<ul> <li>ders have legal or customary rights s, and customary practices.</li> <li>Collect information from all group members on coordinates, location, maps, and/or boundaries of their plots, including those outside their group, in other districts or regions; and including those that are not currently planted</li> <li>The RSPO HCV-HCS app can be used to map the boundaries of the smallholder plots. Other systems for GPS mapping can also be used, but the results need to be provided in the form of shapefiles presenting boundaries of plots for each group member.</li> <li>Train group members on</li> </ul>	<ul> <li>Sign Smallholder Declaration and share location of all plots of oil palm owned or planned for new palm planting</li> <li>Provide coordinates of plots, or officially mapped shapefiles, or other acceptable geospatial data</li> <li>Provide information to GM on all plots owned and/or with legal right to cultivation, including those outside the group, in other districts or regions; and including those that are not currently planted</li> <li>Inform GM about any plans of expansion or acquisition of new plots regardless of whether those plots are existing palm cultivations or</li> </ul>
	the use of HCV-HCS app so they can help collect data from all members of the group	<ul> <li>plots intended for conversion to oil palm that will undergo certification.</li> <li>Participate in training related to HCV app and use its mapping functionality, if required</li> </ul>



Indicator	Guidance for Group Manager	Guidance for Individual Member
	ders have legal or customary rights s, and customary practices.	to use the land in accordance with
2.1 E	<ul> <li>Support smallholders interested in learning to map their plots and boundaries. In case boundaries are already mapped, review their findings against HCV- HCS app or another source as recognised by RSPO.</li> <li>Collect information on evidence of ownership or rights to use the land. Ownership or the right to use the land could be established through legal or customary rights or through other locally acceptable forms</li> </ul>	<ul> <li>Data and boundaries need to be available for every single plot the group members own, that is planted with palm and is included as part of the group certification</li> <li>Provide evidence on ownership and/or legal or customary rights to cultivate the plots, through acceptable means</li> <li>Update GM immediately if any cases of land dispute arise. Provide GM with evidence of due process in such cases</li> </ul>
2.1 MS A	<ul> <li>Maintain a register of all land holdings of all group members with information on locations of the plots</li> <li>Local practice applies to demonstrate native or customary rights to the land. This should include reference to those local practices</li> <li>Maps showing the legal boundaries</li> <li>Evidence of customary or native rights to use the land, OR</li> </ul>	



### GUIDANCE FOR GROUP MANAGERS AND INDIVIDUAL GROUP MEMBERS

Indicator	Guidance for Group Manager	Guidance for Individual Member
	ders have legal or customary rights	to use the land in accordance with
national and local laws	s, and customary practices.	
2.1 MS A	- Evidence of legal ownership of the land	
	<ul> <li>If available, maintain a register of land right/title including photocopy of rights or reference to cadastral register</li> </ul>	
	<ul> <li>If the legalisation of the right to use the land is in progress, maintain relevant documentation to demonstrate that the process is ongoing</li> </ul>	
	<ul> <li>If there are members that have not acquired a SHM nor a STDB, then the Group Manager should have:</li> </ul>	
	- A measurable Action plan to ensure that the members who have SKT or SKGR in this step are able to have access to improve their land legal ownership towards a SHM.	
	<ul> <li>The measurable plan should also include a timeline to register a STDB/Surat Tanda Daftar Usaha Budidaya Perkebunan (Plantation Business License)</li> </ul>	



Indicator	Guidance for Group Manager	Guidance for Individual Member
	ders have legal or customary rights , and customary practices.	to use the land in accordance with
	and Surat Pernyataan Pengelolaan Lingkungan/ SPPL (Declaration Letter on Environmental Management) with the District Government.	
2.1 MS B	<ul> <li>Ensure all group members are operating within the boundaries of their plots and there is no new planting/expansion outside the boundaries disclosed previously</li> <li>For those plots owned and covered in the group certification, ensure that boundaries are clearly and visibly demarcated</li> <li>Demarcation can include paint/markers on the oil palms around the boundaries of the plots, or boundary stones/markers, or any other locally accepted form of demarcating the plots</li> </ul>	<ul> <li>Demarcate boundaries of plots by painting/marking the oil palm along the boundaries, or boundary stones/markers, or any other locally accepted forms of demarcation</li> <li>Ensure you are not operating outside of the boundaries of the plots E</li> <li>Ensure you are not operating outside of the boundaries of the plots as per the information provided in Eligibility</li> </ul>



Indicator	Guidance for Group Manager	Guidance for Individual Member
	ders have not acquired lands from i users without their free, prior and pach.	
2.2 E MS A and MS B same as Eligibility	<ul> <li>Request group members to provide information on how they acquired their land and if there was any prior consultation done with interested/relevant stakeholders</li> <li>Consult relevant stakeholders on land rights to ensure all land within the group is owned and/or operated with FPIC of the communities in the landscape. Consultations can be done by the GM or an independent 3rd party appointed by the GM</li> <li>Ensure there are no land disputes</li> <li>Stakeholders can include and not limited to local communities around the plot, local government of land, natural resources and/or agricultural departments, NGOs, human rights defenders</li> </ul>	<ul> <li>Provide evidence that land was acquired with FPIC. This can be in the form of communication or agreements from within the community/surrounding communities, or official legal records</li> <li>If disputes exist, provide information on the nature and type of disputes and ensure disputes are not arising from the absence of an FPIC process</li> </ul>



Indicator	Guidance for Group Manager	Guidance for Individual Member
Criterion 2.3 The right communities or other	to use the land is not disputed by i users.	ndigenous peoples, local
<ul><li>any negotiations to measures for bene</li><li>Agreements should</li></ul>	I be written, signed by all concerne presolve conflicts over land rights. S fit sharing. I be registered with competent loca and to avoid repeat occurrence of t	iuch agreements may include
2.3 E	<ul> <li>Collect information from each group member on their knowledge of existing land conflicts and nature of disputes.</li> <li>Check if individual group members provide information on land conflicts as part of their signed Smallholder Declaration</li> </ul>	<ul> <li>Declare any existing disputes on plots, the nature of dispute, and due process of resolution</li> <li>Update GM as and when disputes arise. Regularly provide updates on progress of dispute resolution</li> <li>Take part in any participatory mapping processes as organised by the GM</li> </ul>



Indicator	Guidance for Group Manager	Guidance for Individual Member
Criterion 2.3 The right communities or other	to use the land is not disputed by i users.	ndigenous peoples, local
2.3 E	<ul> <li>Maintain records of progress of disputes resolution process and the current status of disputes</li> <li>Check with the land offices if there are any encumbrances/caveats on the plots of land</li> </ul>	<ul> <li>Provide GM with details of any and all agreements entered with third parties with regards to land use and rights</li> <li>Adhere to conflict resolution mechanisms as suggested by GM</li> <li>Produce land search results (or other similar documentation) that shows the land is free from any encumbrances</li> </ul>
2.3 MS A	<ul> <li>Provide guidance to group members on relevant customary and statutory law with respect to land tenure for that location. As necessary, organise participatory mapping with all group members</li> <li>Maintain log/records of any conflicts and resolution processes that involves group members</li> <li>Become aware and consult relevant sources as needed to gain an understanding of the history of any land conflicts in the respective area</li> </ul>	



Criterion 2.3 The right to use the land is not disputed by indigenous peoples, local communities or other users.         2.3 MS A       • Assess compliance of group members with the terms of any agreements they enter into with local communities on land use and access rights. In case there is a	ndicator		
<ul> <li>members with the terms of</li> <li>any agreements they enter</li> <li>into with local communities</li> <li>on land use and access</li> </ul>			
conflict, refer smallholders to relevant tools/resources to facilitate management and resolution of conflicts, drawing on support from CSOs and government agencies as appropriate	.3 MS A		

Criterion 2.4 Smallholder plots are located outside of areas classified as national parks or protected areas, as defined by national, regional or local law, or as specified in National Interpretations.

2.4. E	<ul> <li>Review maps of smallholder plots against</li> </ul>	<ul><li> Ref. 2.1 E</li><li> Demarcate the boundaries of</li></ul>
MS A and MS B same as Eligibility	<ul> <li>maps/locations of protected areas using the HCV-HCS app or based on information available in local government records</li> <li>For plots that are near a classified protected area or national park, conduct a site visit and verify with local NGOs and/or government that there are not inside protected areas or buffer zones</li> </ul>	<ul> <li>Demarcate the boundaries of the plots, and demonstrate that the plots are outside national parks or protected areas through overlay.</li> <li>Allow for site visits by GM and relevant stakeholders for location verification.</li> </ul>



Indicator	Guidance for Group Manager	Guidance for Individual Member
palm? If none, SKIP. For new planting, smal	mallholders within the group have Ilholders do not clear or acquire and d/or local communities and/or othe	y land without obtaining FPIC of
2.5 E	<ul> <li>Incorporate information required for new planting by group members into group rules and by-laws</li> <li>Ensure smallholder statements are signed by group members and maintained under group records</li> <li>Ensure members declare intent to clear or plans of acquiring new plots. Ensure FPIC is carried out</li> <li>All FPIC elements should be addressed, i.e. free (=without any coercion), prior (=before any development), informed (=provided all relevant information in appropriate form and languages), and consent (=right to say no)</li> <li>Prepare to demonstrate to a third party that the FPIC process proceeded to the community's satisfaction. Maps will be necessary but not sufficient for this purpose.</li> </ul>	<ul> <li>Ref. 2.1 E</li> <li>Understand and conduct FPIC, if and when clearing and/or acquiring new plots</li> <li>Inform GM on expansion, acquisition or intention to expand, acquire, or clear new plots</li> <li>Execute, support, and participate in the simplified FPIC approach</li> </ul>



Indicator	Guidance for Group Manager	Guidance for Individual Member
palm? If none, SKIP. For new planting, sma	mallholders within the group have Ilholders do not clear or acquire an Id/or local communities and/or othe	y land without obtaining FPIC of
2.5 E	<ul> <li>GM should:</li> <li>Maintain records of all meetings and who attended the meetings</li> <li>obtain signatures or thumb prints as proof of attendance</li> <li>Ask permission before taking photos</li> </ul>	
2.5 MS A	<ul> <li>Incorporate simplified FPIC approach into group training plans and facilitate the delivery of training itself</li> <li>Ensure training plan is executed as per schedule for all group members</li> </ul>	<ul> <li>Participate and complete training</li> <li>Carry out FPIC process prior to obtaining or clearing land and maintain evidence of process</li> <li>All FPIC elements should be addressed, i.e.: free (=without any coercion), prior (=before any development), informed (=providing all relevant information in appropriate form &amp; languages) consent (=right to say no).</li> </ul>



Indicator	Guidance for Group Manager	Guidance for Individual Member
palm? If none, SKIP. For new planting, sma	mallholders within the group have Ilholders do not clear or acquire an nd/or local communities and/or oth	y land without obtaining FPIC of
2.5 MS B	<ul> <li>Support members and ensure they conduct participatory mapping of any rights to tenure, access, and use natural resources claimed by neighbouring communities</li> <li>Develop plan to manage new palm oil developments with the affected stakeholders</li> </ul>	<ul> <li>Based on simplified FPIC approach, as per training in 2.5 MS A, carry out participatory mapping with GM support</li> <li>Participate in joint plan to manage new palm oil developments with the affected stakeholders</li> </ul>



#### Guidance



PEOPLE

Sustainable livelihoods & poverty reduction. Human rights protected, respected & remedied

## Principle 3 – Respect human rights, including workers' rights and conditions

Safeguard human rights and protect workers' rights, ensuring safe and decent working conditions.

Indicator	Guidance for Group Manager	Guidance for Individual Member
Criterion 3.1 There is I	no use of forced labour.	
3.1 E	<ul> <li>Incorporate the materials to increase awareness on the prohibition of forced labour into group training plans and ensure timely execution</li> <li>Ensure that all members are aware of the legal requirements and the requirements of the standard with respect to forced labour and able to interpret these in their own operation;</li> <li>Collect information on the source of labour for group members, including directly hired and managed, or managed via a third party (e.g. contractors)</li> </ul>	<ul> <li>Participate in training on understanding what is forced labour</li> <li>Provide information on the number of workers, type of workers and what they do (harvest, picking loose fruit, weeding, etc.). Indicate the number of female and male workers, workers with families, and if family members are performing work tasks</li> <li>Regularly update GM on number and type of workers, as and when required, and when there is worker turnover</li> <li>Provide information on their nature of employment, e.g. casual, outsourced to third party contractors, permanent, etc.</li> </ul>



Indicator	Guidance for Group Manager	Guidance for Individual Member
Criterion 3.1 There is r	no use of forced labour.	
3.1 MS A	<ul> <li>Incorporate Fair Labour practices into group training plans including prohibited practices as listed and ensure execution</li> </ul>	• Demonstrate understanding of what is forced labour and sign/thumb print commitment to not use forced labour in any
3.1 MS B	<ul> <li>Ensure group members understand what forced labour is and forms of forced labour</li> </ul>	<ul> <li>operations</li> <li>Participate in training on fair labour practices</li> <li>Smallholders that employ</li> </ul>
	<ul> <li>Ensure the support and commitment of all group members to comply with this criterion</li> <li>Maintain records on behalf</li> </ul>	workers, understand that the requirements for free and fair labour, including that workers and their families on the farms as applicable must:
	of all members on their use of hired labour, whether: - Employed directly or	- Have free access to their identity documents or passports
	through contractors / agents	- Have not paid any fees to be recruited
	- On occasional or permanent basis	- Understand the terms of employment
	These records shall include information on:	- Are free to resign when they desire
	- How the labour was recruited or contractor commissioned	- Are free to form associations or join existing associations with regard to labour
	- Basis for payment- piece rate or daily rate	organisations - Not forced to stay because
	<ul> <li>Agreement on overtime, if any needs to be within the legal permissible hours</li> </ul>	of outstanding debt or withholding their wages - Rights to their wages in timely manner



Indicator	Guidance for Group Manager	Guidance for Individual Member
Criterion 3.1 There is r	no use of forced labour.	
3.1 MS A	<ul> <li>Log any complaints or cases of non-compliance that arise and investigate the source of claim.</li> <li>The group manager may draft a single group policy on use of labour by group members, encompassing all labour related criteria, including indicators</li> <li>Encompassing 3.1, 3.2, 3.3, 3.4, 3.5, and 3.6, and shall ensure the support and commitment of all group members to follow this policy</li> <li>GM may use templates for recording labour related information as per requirements</li> <li>GM develops a simplified grievance mechanism to manage complaints as per 3.4 E and 3.4 MS A</li> </ul>	<ul> <li>In cases where workers are managed through third parties, such as contractors, group member shall ensure the above is demonstrated by the third party as well</li> <li>Understand and deploy any group policies on labour throughout all operations, including with workers and 3rd party contractors</li> <li>Ensure implementation of grievance mechanism as per 3.4 E and 3.4 MS A</li> </ul>



Indicator	Guidance for Group Manager	Guidance for Individual Member
family farms, under ad	are not employed or exploited. Wo ult supervision and when not inter are not exposed to hazardous wor	fering with education
<ul> <li>supervision and do</li> <li>Children can only w farm during holiday and only doing non</li> <li>Where local law im</li> </ul>	vork to help their parents or family not undertake hazardous work. vork to help their parents or family vs, outside of school time, are famil -hazardous work. poses tighter restrictions on emplo vention, compliance with local law r	on their own plantation on the y members, under supervision, yment of persons under 18 than
	lerstood by all members and GM, a nce. (Refer RSPO Guidance on Child	
3.2 E	<ul> <li>Ensure that all members are aware of the requirements of the standard and able to interpret these in their own operations</li> <li>Clarify the conditions under which persons under the age of 18 may undertake work on smallholder farms and ensure members have sufficient understanding of legal age requirements for that region</li> <li>Ensure the support and commitment of all group members to comply with this criterion</li> </ul>	<ul> <li>Sign commitment not to use child labour</li> <li>Ensure that if children are working on the plantations the following conditions are met: <ul> <li>Children help to work are under adult supervision</li> <li>Children do not perform any hazardous work</li> <li>The work does not interfere with child's schooling</li> <li>The work does not put the children's health at risk</li> </ul> </li> <li>Ensure that these commitments are complied with in cases of third parties managing workers, e.g.</li> </ul>

• Participate in training and policy deployment as per 3.1 MS A

contractors



	Guidance for Group Manager	Guidance for Individual Member
family farms, under ad	<ul> <li>Guidance for Group Manager</li> <li>are not employed or exploited. World supervision and when not interfare not exposed to hazardous worl</li> <li>GM may incorporate basic guidance/introduction on acceptable child work and non-acceptable child labour into the overall group labour policy and training as per 3.1 MS A</li> <li>Should there be any child labour on the farm, the Group Manager must have a procedure on child recovery efforts. The Group Manager also carries out recovery efforts on the child.</li> <li>Incorporate information on child rights into group training plans and facilitate the delivery of training itself; ensure timely execution of training</li> <li>Verify understanding of group members of what is acceptable and what is not allowed in terms of children working on the farm</li> <li>Priority for self-assessment check, including check that the children of family farms or assisting in the farm work are attending school</li> </ul>	Member rk by children is acceptable on fering with education





Indicator	Guidance for Group Manager	Guidance for Individual Member
family farms, under ad	<ul> <li>are not employed or exploited. Wor ult supervision and when not interfare not exposed to hazardous work</li> <li>Undertake checks on evidence that the minimum age requirements are being met</li> <li>Investigate promptly any reports of non-compliance with this criterion, and take</li> </ul>	<ul> <li>ering with education king conditions.</li> <li>Check age of workers so that minimum age requirement is being met</li> <li>Participate in remediation and corrective actions if non- compliance is found, with</li> </ul>
Workers' pay complies	<ul> <li>appropriate action to effect immediate remedy in any proven instances of non-compliance</li> <li>Maintain records of non-compliance</li> <li>workers on the farm? If no, SKIP with minimum legal requirements, or collective bargaining, whichever</li> </ul>	
3.3 E	<ul> <li>Ensure group members understand and are aware of legal minimum wage</li> <li>Incorporate minimum wage, legal requirements and/or mandatory industry standards into group training plans</li> <li>Raise awareness of group members that legal minimum wage should be met</li> </ul>	<ul> <li>Participate and complete training to understand national legislation that defines when an employee is casual, seasonal, or permanent</li> <li>Be able to demonstrate knowledge on minimum legal requirements on minimum wage and pay</li> </ul>



Indicator	Guidance for Group Manager	Guidance for Individual Member
Workers' pay complies	e workers on the farm? If no, SKIP with minimum legal requirements, or collective bargaining, whichever	
3.3 E	<ul> <li>Raise awareness amongst group members on existing legal minimum wage. For example, in cases of piece work or seasonal work</li> </ul>	
3.3. MS A	<ul> <li>Ensure that all members are aware of the requirement to document payments to workers</li> <li>Collate and maintain records on behalf of all members on their use of hired labour, which shall include payment records and basis for payment – piece rate or daily rate</li> <li>Incorporate payment rates into records as per 3.1 MS A</li> <li>Refer members to group policy and provide training</li> <li>Apply grievance mechanism process as and when required as per 3.4 E and 3.4 MS A</li> </ul>	<ul> <li>Follow the legislation/ guidance on minimum wage payment</li> <li>Pay workers according to minimum wage as defined by national legislation</li> <li>Keep a record of workers, type of worker, how much, for what, and how they are being paid</li> <li>Ensure group policy implementation and participation in training offered by GM</li> <li>Ensure implementation of grievance mechanism as per 3.4 E and 3.4 MS A</li> </ul>



Indicator	Guidance for Group Manager	Guidance for Individual Member
Workers' pay complies	e workers on the farm? If no, SKIP with minimum legal requirements, or collective bargaining, whichever	
3.3 MS B	• Ensure that all members are aware of the requirements of the standard in this respect and able to interpret these in their own operations	
	<ul> <li>Maintain records as per 3.1 MS A and 3.3 MS A</li> <li>For the purpose of checking compliance, piece rate payments shall be converted into daily rate equivalent</li> </ul>	
	<ul> <li>Apply grievance mechanism process as and when required</li> </ul>	



Indicator	Guidance for Group Manager	Guidance for Individual Member
Workers understand tl	e workers on the farm? If no, SKIP heir rights and freedom to file a con hird parties, including RSPO.	nplaint/grievance to group
3.4 E	Ensure members understand this commitment	<ul> <li>Commit to this requirement to respect workers' rights on filing complaints and grievances</li> </ul>
3.4 MS A 3.4 MS B	<ul> <li>Incorporate workers' rights and grievance mechanism into group training plans and ensure timely execution</li> <li>Ensure training is made available and delivered to all group members</li> <li>Ensure that all members are aware of the requirements of this indicator and able to interpret these in their own operations and for their workers</li> </ul>	<ul> <li>Participate and complete training</li> <li>Explain to all workers how they can file a complaint, with whom and how they can access to GM with any concerns they have</li> <li>Extend the process of complaints filing and grievance mechanisms to third parties managing workers, e.g. contractors</li> </ul>
Criterion 3.5 Working requirements.	conditions and facilities are safe and	d meet minimum legal
3.5 E	<ul> <li>Ensure members understand this commitment</li> <li>Support members to identify hazardous work and/or work with high health and safety risks</li> </ul>	<ul> <li>Commit to this requirement</li> <li>Identify and list out activities that are hazardous or have high health and safety risks</li> </ul>



Indicator	Guidance for Group Manager	Guidance for Individual Member
Criterion 3.5 Working requirements.	conditions and facilities are safe and	d meet minimum legal
3.5 MS A	<ul> <li>Incorporate health and safety, and working conditions into group training plans</li> <li>Health and safety risk associated with farm work should be identified before training is provided</li> <li>Incorporate health, safety and working conditions in the overall group policy on labour</li> <li>Facilitate training to ensure that all members are aware of the main risks related to working conditions on smallholder farms and incorporate measures for ensuring the health and safety of workers employed by group members</li> <li>Training shall also ensure that all workers are familiar with the group level health and safety procedures and have access to basic first aid needs</li> </ul>	<ul> <li>Participate and complete training</li> <li>Raise awareness and train all workers and their families on farms as applicable on health and safety, group health and safety procedure, and ensure access to basic first aid needs</li> <li>Keep training records and provide these to GM</li> <li>Clearly identify and mark potential hazards with safety signs</li> </ul>



Indicator	Guidance for Group Manager	Guidance for Individual Member
	conditions and facilities are safe and	d meet minimum legal
Criterion 3.5 Working requirements. 3.5 MS B	<ul> <li>Incorporate provision of adequate amenities where applicable into group training plan and ensure execution</li> <li>Encourage group members to report accidents on their farms and record all accidents reported</li> <li>Review accident records periodically and support action by group members to identify and address any significant risks emerging from these reviews</li> <li>Incorporate provision of adequate amenities in the overall group policy on labour</li> <li>Ensure members provide drinking water at home and is easily accessible by the workers</li> <li>Ensure member</li> </ul>	<ul> <li>Put a procedure in place to act in case of serious injury or illness, including availability of professional doctors or facilities</li> <li>Ensure workers have access to first aid facility in case of work accident or emergency assistance appropriately</li> <li>Develop a list of types of work that are considered to have high health and safety risks</li> <li>Ensure requirements regarding amenities are understood and met by third parties managing workers, e.g. contractors</li> <li>Ensure workers carry enough drinking water while working on the farm.</li> <li>Ensure workers can access toilets during work. Toilets can be provided by the farm owner.</li> </ul>
	<ul> <li>provide the workers with access to toilets</li> <li>Group conduct toilet availability mapping around the farm that can be accessed by the workers.</li> </ul>	
	WUIKEIS.	



Indicator	Guidance for Group Manager	Guidance for Individual Member
	e workers on the farm? If no, SKIP	
There is no discrimina	tion, harassment, or abuse on the f	
3.6 E	<ul> <li>Explain concepts of discrimination, harassment, and abuse to group members and ensure they understand what it implies to commit to these</li> </ul>	• Understand and commit to this requirement
	<ul> <li>Discrimination includes any distinction, exclusion, or preference that has a negative effect on equality. For example, due to preference made on the basis of race, colour, sex, religion, political opinion, national extraction, or social origin</li> </ul>	
3.6 MS A	<ul> <li>Incorporate awareness on discrimination, harassment, and abuse into</li> </ul>	<ul> <li>Participate and complete training</li> </ul>
3.6 MS B	<ul> <li>Facilitate the delivery of training itself</li> <li>Recognise vulnerable populations (women, children, and indigenous peoples) that may be likely targets of discrimination/ harassment/abuse</li> </ul>	<ul> <li>Ensure requirements regarding discrimination, harassment, and abuse are understood and met by third parties managing workers, e.g. contractors</li> </ul>



Guidance         PLANET         Conserved, protected and enhanced ecosystems that provide for the next generation         Principle 4 – Protect, conserve and enhance ecosystems and the environment         Protect the environment, conserve biodiversity, enhance ecosystems and ensure sustainable management of natural resources			
Indicator		Guidance for Group Manager	Guidance for Individual Member
managed a the simplifi	area and Hig	servation Values (HCVs) on the sma h Carbon Stock (HCS) forests identi ed HCV-HCS approach are managed nanced.	fied after November 2019 using
4.1 E		<ul> <li>Explain concept of HCV areas, HCS forests, and precautionary practices</li> <li>Ensure members understand and commit to this requirement</li> </ul>	<ul> <li>Commit to this requirement</li> <li>As per 2.1 E and 2.4 E</li> <li>Understand basic concepts of HCV areas and HCS forests</li> </ul>
4.1 MS A		<ul> <li>Incorporate simplified combined HCV-HCS into group training plan, with the training as per below, and ensure execution of training</li> <li>Lead the group through implementation of the simplified combined HCV-HCS approach for independent smallholders</li> </ul>	<ul> <li>Participate in training on HCVs, HCV-HCS management</li> <li>Participate in workshop to identify precautionary practices, including protection of HCV areas; watershed management areas; riparian buffer zones; Rare, Threatened and Endangered species (RTE); wildlife corridors as well as how to respond to human-wildlife contact</li> </ul>



Indicator	Guidance for Group Manager	Guidance for Individual Member
Criterion 4.1 High Conservation Values (HCVs) on the smallholder plot or within the managed area and High Carbon Stock (HCS) forests identified after November 2019 using the simplified combined HCV-HCS approach are managed to ensure that they are maintained and/or enhanced.		
4.1 MS B	<ul> <li>Train and raise awareness amongst group members on principle of protection through precautionary practices for existing and new plantings</li> <li>Participate in training on use of HCV-HCS app and/or train group members on how to use it</li> <li>Understand basic concepts of human-wildlife conflict and HCVs</li> <li>Follow training or demonstrate knowledge on HCVs and Rare, Threatened and Endangered species (RTE)</li> <li>Reference: RSPO Guidance Documents on Simplified Tool for Independent Smallholders</li> </ul>	<ul> <li>Demarcate HCV and riparian buffer areas at your farm, based on participatory mapping and demonstrate how identified precautionary practices are implemented</li> <li>Understand basic concepts of human-wildlife conflict and HCVs</li> <li>Follow training or demonstrate knowledge on HCVs and Rare, Threatened and Endangered species (RTE)</li> </ul>
••••••		



Indicator	Guidance for Group Manager	Guidance for Individual Member
November 2005 or is o eligibility period, a RaC	e existing smallholder plot has been on an area identified as HCS forests CP appropriate for smallholders base ole (reference preamble).	after November 2019 up to the
4.2 E	<ul> <li>Collect and record information from members on conversion/start date of their oil palm plantings. Verify where possible</li> <li>Collect and record information on each plot where there was land conversion after 2005 and aggregate that information for all members in the group</li> </ul>	<ul> <li>As per 2.1 E</li> <li>Provide history of plot: landscape prior to conversion, start date of land clearing for palm cultivation</li> </ul>
4.2 MS A	<ul> <li>Incorporate participatory process into group training plan and facilitate training</li> <li>Support understanding of group members of this criterion and coordinate the participatory process, following guidance provided by RSPO Secretariat</li> <li>Ensure FPIC process is carried out for site identification and confirmation</li> </ul>	<ul> <li>Participate and complete training</li> <li>Support and participate in mapping with group for identifying sites for remediation</li> <li>Ensure FPIC process is carried out for site identification and confirmation</li> </ul>



Indicator	Guidance for Group Manager	Guidance for Individual Member
November 2005 or is o eligibility period, a RaO	e existing smallholder plot has been on an area identified as HCS forests CP appropriate for smallholders base ole (reference preamble).	after November 2019 up to the
4.2 MS A	<ul> <li>Facilitate the participatory process for group for consensus on onsite remediation and development of plan</li> <li>All members must participate in the consensus on onsite remediation</li> <li>Refer to RaCP procedure in the RSPO website</li> </ul>	
4.2 MS B	<ul> <li>Facilitate the participatory process for group for consensus on onsite remediation and development of plan</li> <li>All members must participate in the consensus on onsite remediation</li> <li>Refer to RaCP procedure in the RSPO website</li> </ul>	<ul> <li>Support development and ensure implementation of plan</li> </ul>



#### Indicator

# Guidance for Group Manager

Guidance for Individual Member

Do any smallholders within the group have plans for new plantings of oil palm? If none, SKIP

Criterion 4.3 New planting of independent smallholders, since November 2019:

- Do not replace any HCVs
- Do not replace any HCS forests as defined by the simplified combined HCV-HCS approach
- Are not on steep slopes (more than 25 degrees or as in National Interpretation)
- Are not on peat areas of any depth.
- 4.3 E

- Incorporate awareness raising to ensure members understand that no conversion is allowed without an HCV/HCS assessment
- Include a group training plan and ensure timely execution
- Provide training and awareness to group members on procedures for new plantings and requirements for future conversion to oil palm
- Register and collect data on plots that group members plan to plant with oil palm
- Collect boundaries of the plot allocated for new planting and complete questions on HCV-HCS app for each plot

- Participate and complete training on new plantings and process and requirements for conversion
- Stop all conversion plans until requirements are met
- As per 2.1 E, especially on plots for future conversions and/or plots intended for acquisition



Indicator	Guidance for Group Manager	Guidance for Individual Member
<ul> <li>Do any smallholders within the group have plans for new plantings of oil palm?</li> <li>If none, SKIP</li> <li>Criterion 4.3 New planting of independent smallholders, since November 2019:</li> <li>Do not replace any HCVs</li> <li>Do not replace any HCS forests as defined by the simplified combined HCV-HCS approach</li> <li>Are not on steep slopes (more than 25 degrees or as in National Interpretation)</li> <li>Are not on peat areas of any depth.</li> </ul>		
4.3 E	<ul> <li>Apply guidance of the simplified combined HCV-HCS approach, report on and record for each plot the risk level, appropriate protection, management practices and determining whether:</li> <li>HCVs can be managed through implementation of precautionary practices, where risks are low, or</li> <li>A full Assessor Licensing Scheme (ALS) HCV assessment must be commissioned</li> <li>Reference: RSPO Guidance Documents on Simplified Tool for Independent Smallholders</li> </ul>	<ul> <li>Participate and complete training on new plantings and process and requirements for conversion</li> <li>Stop all conversion plans until requirements are met</li> <li>As per 2.1 E, especially on plots for future conversions and/or plots intended for acquisition</li> </ul>
4.3 MS A	<ul> <li>Support smallholder group members in understanding this criterion and facilitate the development of an integrated management plan</li> </ul>	<ul> <li>Develop integrated management plan through participatory process as per 2.5 MS B</li> </ul>



Indicator	Guidance for Group Manager	Guidance for Individual Member
Do any smallholders within the group have plans for new plantings of oil palm? If none, SKIP Criterion 4.3 New planting of independent smallholders, since November 2019: • Do not replace any HCVs • Do not replace any HCS forests as defined by the simplified combined HCV-HCS approach • Are not on steep slopes (more than 25 degrees or as in National Interpretation) • Are not on peat areas of any depth.		
4.3 MS A	<ul> <li>Ensure FPIC process is carried out among group members in developing the integrated management plan</li> <li>Provide training and guidance to group members on development of the integrated management plan for HCVs and HCS forests</li> <li>Liaise with RSPO for plan approval</li> <li>Reference: RSPO Guidance Documents on Simplified Tool for Independent Smallholders</li> </ul>	<ul> <li>Ensure FPIC process is carried out in developing the integrated management plan</li> </ul>
4.3 MS B	<ul> <li>Support members in developing short and medium-term plans for new planting</li> <li>Ensure management plans are shared with those involved in the participatory process for their awareness</li> </ul>	<ul> <li>Implement RSPO approved integrated management plan</li> </ul>



Indicator	Guidance for Group Manager	Guidance for Individual Member
Criterion 4.4 Where s	<ul> <li>within the group have existing plot mallholder plots exist on peat, subsi- v use of best management practices.</li> <li>As per 2.1 E</li> <li>Collect and store information on soil profile of farms</li> <li>Map farm plots to publicly available and/or officially verified soil data, such as soil maps, verify onsite where possible</li> </ul>	dence and degradation of peat
4.4 MS A	<ul> <li>Incorporate peat BMP, fire risks, and water management into group training plans and ensure timely execution</li> <li>Draft a plan and procedure for the management of group member plantations on peat soils and ensure the support and commitment of all group members to follow the plan and procedures</li> <li>In developing a group plan the GM may refer to:         <ul> <li>RSPO Smallholder BMPs for Existing Cultivation on Peat</li> <li>GM to facilitate training, awareness, support, and/or advice by external experts</li> </ul> </li> </ul>	<ul> <li>Commit to implement and monitor activities according to group management plan</li> <li>Participate in any training required for the implementation of the action plan</li> <li>Implement and follow procedures and group plan for peat soil management</li> </ul>



Indicator	Guidance for Group Manager	Guidance for Individual Member
<b>Do any smallholders within the group have existing plots on peat? If no, SKIP</b> Criterion 4.4 Where smallholder plots exist on peat, subsidence and degradation of peat soils are minimised by use of best management practices.		
4.4 MS B	<ul> <li>Monitor implementation of the peat management plan and practices on individual group member plantations</li> <li>Develop action plan with group members and collect necessary data for monitoring purposes</li> <li>Take action to remedy any deviation from the plan</li> <li>Implement adaptive management and corrective procedures to manage actions on deviations from management plan</li> </ul>	<ul> <li>Implement best practices on soil and peat protection, which is agreed upon in the action plan</li> <li>Collect and provide data for monitoring purposes</li> <li>Support intervention actions as defined by GM through adaptive management</li> </ul>



Indicator	Guidance for Group Manager	Guidance for Individual Member
are located on peat?	anted only on areas with low risk of	
4.5 E	<ul> <li>As per 2.1 E</li> <li>Collect and store information from group members on replanting plans and members with plantings on peat soils</li> <li>Ensure that all members are aware of the requirements of replanting on peat</li> <li>Identify areas with peat soils on a map of group members' plots and verify onsite where possible</li> <li>Provide awareness of requirements on replanting on peat to group members at the time of joining the group</li> <li>Explain Smallholder Declaration to group members including the signing/providing of thumb print</li> <li>Ensure records of signed/ thumb printed Smallholder Declarations are maintained</li> </ul>	<ul> <li>As per 2.1 E</li> <li>Provide all replanting plans to GM</li> <li>Understand requirements and limitations with regard to replanting on peat</li> <li>Support onsite verification by GM for presence of peat soils</li> </ul>



Indicator	Guidance for Group Manager	Guidance for Individual Member
are located on peat? I	nted only on areas with low risk of	
4.5 MS A 4.5 MS B	<ul> <li>Incorporate Peat BMP into group training plan and ensure timely execution</li> <li>As per 4.2 E</li> <li>Incorporate risk assessment methodology into group training plan and ensure timely execution</li> <li>Facilitate risk assessment process for plots on peat soils</li> <li>Facilitate external experts and stakeholders to support members who will be required to develop alternative land development strategies</li> <li>Support or conduct training; support members that need to develop alternate land development strategies</li> <li>Develop plan for alternative land development strategies through participatory process</li> </ul>	<ul> <li>As per 4.2 E and 4.5 E</li> <li>Participate in and complete training</li> <li>Conduct risk assessment as trained</li> <li>Work with GM and other relevant stakeholders and authorities for alternative land development strategies, i.e. through participatory process</li> </ul>



Indicator	Guidance for Group Manager	Guidance for Individual Member
	t used on the oil palm plot for prep anagement on the farm.	aring land or for pest control, nor
4.6 E	<ul> <li>Incorporate No Fire and No Burning into group training plans and ensure timely execution</li> <li>Collect and store information on burning practices of members before entering the eligibility phase</li> <li>Assess eligibility following guidance regarding evidence of burning</li> <li>Where possible, may use Global Forest Watch Fire Alerts to assess and monitor compliance, among other external or internal monitoring systems</li> <li>Follow-up on the ground whenever there is an alert in the proximity of any group member plots to ascertain if there has been an infraction</li> <li>Provide alternatives to fire uses for various reasons, including land clearing, sanitation for pest control, and/or waste management</li> </ul>	<ul> <li>Make a commitment to no burning and do not apply burning practices for clearing land, pest control, or waste management. Ensure workers commit to do the same and also do not practice burning</li> <li>Provide information to GM of any current burning practices or use of fire and for what reasons</li> <li>Implement alternatives to fire use as prescribed by GM</li> </ul>



Indicator	Guidance for Group Manager	Guidance for Individual Member
open fire for waste ma	t used on the oil palm plot for prep. magement on the farm.	
4.6 MS A 4.6 MS B	<ul> <li>Ensure group members are aware of this requirement</li> <li>Incorporate requisite training in group training plan</li> <li>Facilitate approval and</li> </ul>	<ul> <li>Participate in training or other programmes on preventing fire and alternatives to use of fire for new plantings and management of farm waste</li> <li>Do not practice burning</li> </ul>
	<ul> <li>liaise with relevant authority for required fire use in exceptional circumstance as identified</li> <li>Support group members: <ul> <li>in communicating this requirement to any workers they employ on their plantations</li> <li>to identify alternative techniques for preparation of planting sites, notably for replanting on sites where pest and risk of disease is high</li> <li>in identifying and implementing alternative waste management methods</li> <li>Investigate non- compliances and implement corrective actions as required</li> </ul> </li> </ul>	<ul> <li>Report any case of burning that may occur in the area of your farm to the GM</li> <li>Implement corrective actions if non-compliances have occurred</li> <li>Seek approval for fire use in exceptional circumstances with GM</li> </ul>



Indicator	Guidance for Group Manager	Guidance for Individual Member
	t used on the oil palm plot for prep e management on the farm.	aring land or for pest control,
4.6 MS B	<ul> <li>Where possible, may use Global Forest Watch Fire Alerts to assess and monitor compliance, among other external or internal monitoring systems</li> </ul>	
Criterion 4.7 Riparian maintained and/or en	buffer zones are identified and mar	aged to ensure they are
4.7 E	<ul> <li>As per 2.1 E</li> <li>Collect information from members on presence of waterways in and directly around their plots</li> <li>Use risk calibrated approach to map plots of members onto landscape to identify waterways in and directly around plots</li> <li>Incorporate identification of and what are good practices and requirements on riparian buffer zone management in group training plans and ensure</li> </ul>	<ul> <li>As per 2.1 E</li> <li>Provide information on presence of waterways in and directly around plots</li> </ul>
	timely execution	



Criterion 4.7 Riparian buffer zones are identified and managed to ensure they are maintained and/or enhanced.         4.7 MS A       • Support group members to develop a farm management plan that includes:       • Understand and implement good practices on protecting riparian buffer zones         4.7 MS B       • Group policy and procedures for the protection and management of riparian buffer zones       • Participate in training and ensure workers' participation         • Support and commitment of all group members to this policy and procedures       • Support and commitment of all group members and their workers as necessary to enable the implementation of this policy and procedures       • Monitoring of implement monitoring plan for maintenance and enhancement of riparian buffer zones         • Develop and implement monitoring plan for maintenance and enhancement of riparian buffer zones       • Investigate non-compliance	Indicator	Guidance for Group Manager	Guidance for Individual Member
develop a farm management plan that includes:good practices on protecting riparian buffer zones4.7 MS B- Group policy and 			aged to ensure they are
implement corrective actions as required	4.7 MS A	<ul> <li>Support group members to develop a farm management plan that includes:         <ul> <li>Group policy and procedures for the protection and management of riparian buffer zones</li> <li>Support and commitment of all group members to this policy and procedure</li> <li>Training for group members and their workers as necessary to enable the implementation of this policy and procedures</li> <li>Monitoring of implementation of the procedures and action to remedy any non-compliance</li> </ul> </li> <li>Develop and implement monitoring plan for maintenance and enhancement of riparian buffer zones</li> <li>Investigate non- compliances and implement corrective</li> </ul>	<ul> <li>good practices on protecting riparian buffer zones</li> <li>Participate in training and ensure workers' participation</li> <li>Apply monitoring practices according to group</li> </ul>



Indicator	Guidance for Group Manager	Guidance for Individual Member
Criterion 4.8 Pesticides communities or the er	s are used in ways that do not enda wironment.	nger the health of workers, family,
<ul> <li>Generic Guidance</li> <li>Group policy and procedures shall maintain the following principles;</li> <li>Application of an Integrated Pest Management (IPM) approach, in order to minimise any pesticide used</li> <li>No prophylactic use of pesticides, except in specific situations</li> <li>Use of pesticides only in accordance with the product label</li> <li>Provision of safe, controlled storage, and issue for use of pesticides</li> <li>Handling and application of pesticides only by workers/individuals who have completed the necessary training</li> <li>Provision and use of appropriate safety and application equipment</li> <li>No use of pesticides that are categorised as World Health Organisation Class 1A or 1B, or that are listed by the Stockholm or Rotterdam Conventions, or of Paraquat except in specific situations identified in national Best Practice guidelines. The use of such pesticides shall be minimised and eliminated as part of a plan and shall only be used in exceptional circumstances</li> <li>Provision for medical check-ups for any smallholders and their workers in frequent contact with pesticides</li> <li>Gather feedback from the individual farms and subsequently analyse the data to improve performance</li> </ul>		
4.8 E	<ul> <li>Incorporate requirements on pesticides use into group training plan and ensure timely execution</li> <li>Collect and store information and data of the type of pesticides used and/or purchased by group members</li> <li>Maintain records of pesticide purchased and used</li> </ul>	<ul> <li>Make a commitment to stop using and phasing out existing stocks of paraquat and other banned pesticides</li> <li>Participate in training on BMPs</li> <li>Demonstrate understanding of which pesticides are banned from use</li> <li>Stop new purchases of banned pesticides and ensure the phasing out of current stocks</li> </ul>



Indicator	Guidance for Group Manager	Guidance for Individual Member
Criterion 4.8 Pesticides communities or the er	s are used in ways that do not enda wironment.	nger the health of workers, family,
4.8 E	<ul> <li>Facilitate external experts for training as required</li> <li>Provide recommendations of alternatives to the pesticides required for phasing out</li> </ul>	<ul> <li>Keep a record of and list pesticides that were bought and are being used</li> <li>Inform workers that they are not allowed to use paraquat and other banned pesticides</li> </ul>
4.8 MS A	<ul> <li>Arrange training for group members and their workers as necessary, and incorporate within group training plans, the handling of the use of pesticides and the basic principles of IPM</li> <li>Facilitate or provide training to group members on Best Management Practices (BMPs) for pesticide use</li> </ul>	<ul> <li>Monitor the use of banned pesticides by workers and report any cases of use to the GM</li> </ul>
4.8 MS B	<ul> <li>Conduct periodic check-ins to ensure group members are implementing the practices learned during the training</li> <li>Incorporate into farm management plan a policy and procedures for the management of pests, diseases, weeds, and invasive species</li> <li>Ensure the support and commitment of all group members to this policy and procedures</li> </ul>	<ul> <li>Implement group policy and procedures</li> <li>Provide records on pesticides used and information to GM on:         <ul> <li>Source of product</li> <li>Purpose of use (i.e. weeds and pests requiring control)</li> <li>Quantity used</li> <li>Date of use</li> <li>Method and rate of application</li> <li>Disposal of pesticide containers. In managing hazardous waste,</li> </ul> </li> </ul>



Indicator	Guidance for Group Manager	Guidance for Individual Member
Criterion 4.8 Pesticides communities or the er	s are used in ways that do not enda	nger the health of workers, family,
4.8 MS B	<ul> <li>Maintain records on behalf of the group on all pesticides used in group member plantations, including:         <ul> <li>Source of product</li> <li>Purpose of use (i.e. weeds and pests requiring control)</li> <li>Quantity used</li> <li>Date of use</li> <li>Method and rate of application</li> </ul> </li> <li>Disposal of pesticide containers. In managing hazardous waste, the member refers to Government Regulation/PP No. 101 year 2014 and the Ministry of Environment and Forestry (KLHK) No 12, 2020. If there are no licensed collecting companies in the location of the member's farm, the member can reuse the container or bottle of hazardous waste with the same contents as the previous items in accordance with Article 18 Ministry of KLHK regulation No. 12 year 2020, The detailed procedure of reuse is to be laid out in the group SOP.</li> </ul>	the member refers to Government Regulation/PP No. 101 year 2014 and the Ministry of Environment and Forestry (KLHK) No 12, 2020. If there are no licensed collecting companies in the location of the member's farm, the member can reuse the container or bottle of hazardous waste with the same contents as the previous items in accordance with Article 18 Ministry of KLHK regulation No. 12 year 2020, The detailed procedure of reuse is to be laid out in the group SOP.



Indicator	<ul> <li>Guidance for Group Manager</li> <li>Monitor implementation of the procedures and take action to remedy any non-compliances</li> <li>Ensure minimisation and elimination of pesticides that are categorised as World Health Organisation Class 1A or 1B, or that are listed by the Stockholm or Rotterdam Conventions, or</li> </ul>	Guidance for Individual Member
using appropriate tech (IPM) techniques.	paraquat ders manage pests, diseases, weeds iniques, including but not limited to	Integrated Pest Management
4.9 MS A	• See 4.8 MS A	• See 4.8 MS A
4.9 MS B	• See 4.8 MS B	• See 4.8 MS B

Definition	Source
Child labour is work that deprives children of their childhood, their potential and their dignity, and that is harmful to physical and mental development. The term applies to:	P&C 2018 ILO Minimum Age Convention, 1973
<ul> <li>all children under 18 involved in the "worst forms of child labour" (as per International Labour Organisation Convention No. 182)</li> </ul>	(No.138)
<ul> <li>all children aged under 12 taking part in economic activity; and</li> </ul>	
<ul> <li>all 12 to 14-year-old children engaged in anything more than light work.</li> </ul>	
The ILO defines light work as work that is not likely to be harmful to children's health or development and not likely to be detrimental to their attendance at school or vocational training.	
Those under 18 years of age should not engage in hazardous work that might jeopardise their physical, mental or moral well-being, either because of its nature or the conditions under which it is carried out. For young workers above the legal minimum age but below 18, there should be restrictions on hours of work and overtime; working at dangerous heights; with dangerous machinery, equipment and tools; transport of heavy loads; exposure to hazardous substances or processes; and difficult conditions such as work at night.	
	<ul> <li>Child labour is work that deprives children of their childhood, their potential and their dignity, and that is harmful to physical and mental development. The term applies to: <ul> <li>all children under 18 involved in the "worst forms of child labour" (as per International Labour Organisation Convention No. 182)</li> <li>all children aged under 12 taking part in economic activity; and</li> <li>all 12 to 14-year-old children engaged in anything more than light work.</li> </ul> </li> <li>The ILO defines light work as work that is not likely to be harmful to children's health or development and not likely to be detrimental to their attendance at school or vocational training.</li> <li>Those under 18 years of age should not engage in hazardous work that might jeopardise their physical, mental or moral well-being, either because of its nature or the conditions under which it is carried out. For young workers above the legal minimum age but below 18, there should be restrictions on hours of work and overtime; working at dangerous heights; with dangerous machinery, equipment and tools; transport of heavy loads; exposure to hazardous substances or processes; and difficult conditions such as</li> </ul>



Term	Definition	Source
	Given the limitation above, as well as the nature of oil palm plantation work and conditions and the potential impacts on children's growth and health, discussion of RSPO Independent Smallholders Standard Indonesia National Interpretation Task Force has reached an agreement that the Independent Smallholders Standard in the country shall not employ any child (persons under age 18).	
	However, children are allowed to help in their own family's plantations, taking into account the aformentioned limitations.	
Debt Bondage Discrimination	The status or condition of debt bondage when their labour, or the labour of a third party under their control, is demanded as repayment of a loan or of money given in advance, and the value of their labour is not applied towards the liquidation of the debt or the length of the service is not limited and/or the nature of the service is not defined. Any distinction, exclusion or preference made on the basis of race, colour, sex, religion, political opinion, national extraction or social origin, which forms a barrier for equality of	P&C 2018 ILO, Discrimination (Employment and Occupation) Convention, 1958 (No. 111)
Family Farm	opportunity or treatment in employment or occupation. A farm operated and mostly owned by a family, for the growing of oil palm, sometimes along with subsistence production of other crops, and where the family provides the majority of the labour used.	



Term	Definition	Source
Forced	All work or service that is exacted from any	P&C 2018
Labour	person under the menace of any penalty and for which said person has not offered him or herself voluntarily. This definition consists of	ILO Forced Labour Definition
	three elements:	ILO, Forced Labour
	1. Work or service refers to all types of work occurring in any activity, industry or sector	Convention, 1930 (No. 29)
	including in the informal economy.	ILO, Protocol of 2014 to
	2. Menace of any penalty refers to a wide range of penalties used to compel someone	the Forced Labour Convention, 1930 (P029)
	to work.	ILO, Abolition of Forced
	3. Involuntariness: The terms "offered voluntarily" refers to the free and informed	Labour Convention, 1957 (No. 105)
	consent of a worker to take a job and his or her freedom to leave at any time. This is not the case, for example, when an employer or recruiter makes false promises so that a worker takes a job he or she would not otherwise have accepted.	ILO, Forced Labour Recommendation 2014 (No. 203)
Fragile Soil	A soil that is susceptible to degradation (reduction in fertility) when disturbed. A soil is particularly fragile if the degradation rapidly leads to an unacceptably low level of fertility or if it is irreversible using economically feasible management inputs.	P&C 2018
Group	Person, group of people or organisation	
Manager	responsible for running the internal control	
	system and managing the group. This can be a mill, an organisation or an individual.	
••••••		



Term	Definition	Source
Hazardous work	Hazardous work is work performed in hazardous conditions; or "in the most hazardous sectors and occupations, such as agriculture, or where working relationships or conditions create particular risks, such as chemical substances or radiation, or in the informal economy." (https://www.ilo.org/ safework/areasofwork/hazardouswork/ langen/index.htm).	P&C 2018 Article 3 (d) of ILO Convention concerning the Prohibition and Immediate Action for the Elimination of the Worst Forms of Child Labour, 1999 (No. 182)
	Hazardous work is also defined as "any work which is likely to jeopardise children's physical, mental or moral health, safety or morals" and which "should not be done by anyone under the age of 18." (https://www.ilo.org/ipec/ facts/WorstFormsofChildLabour/ Hazardouschildlabour/langen/index.htm). Heavy work to children also covers hazardous works. Heavy work to children includes those that involves lifting heavy items, where a lot of energy and time are consumed and disturbance is likely to child's growth, or works	
High Carbon Stock (HCS) forest	that is beyond child's capacity. Forests that have been identified using the High Carbon Stock Approach (HCSA) Toolkit.	HCSA website www.highcarbonstock. org
High Conservation Value (HCV) areas	The areas necessary to maintain or enhance one or more High Conservation Values (HCVs): HCV 1 – Species diversity; concentrations of biological diversity including endemic species, and rare, threatened and endangered (RTE) species, that are significant at global, regional or national levels.	High Conservation Value Resource Network (HCVRN) Common Guidance for Identification of HCVs 2017
••••••	•••••••••••••••••••••••••••••••••••••••	•••••••••••••••••••••••••••••••••••••••

Term	Definition	Source
High Conservation Value (HCV) areas	HCV 2 – Landscape-level ecosystems, ecosystem mosaics and Intact Forest Landscapes (IFL); large landscape-level ecosystems, ecosystem mosaics and IFL that are significant at global, regional or national levels, which contain viable populations of a great majority of the naturally occurring species in natural patterns of distribution and abundance.	High Conservation Value Resource Network (HCVRN) Common Guidance for Identification of HCVs 2017
	HCV 3 – Ecosystems and habitats; RTE ecosystems, habitats or refugia. HCV 4 – Ecosystem services; basic ecosystem	
	services in critical situations, including protection of water catchments and control of erosion of vulnerable soils and slopes.	
	HCV 5 – Community needs; sites and resources fundamental for satisfying the basic necessities of local communities or indigenous peoples (for livelihoods, health, nutrition, water, etc.), identified through engagement with these communities or indigenous peoples.	
	HCV 6 – Cultural values; sites, resources, habitats and landscapes of global or national cultural, archaeological or historical significance, and/or of critical cultural, ecological, economic or religious/sacred importance for the traditional cultures of local communities or indigenous peoples, identified through engagement with these local communities or indigenous peoples.	
Family Worker	Family workers in the Indonesia context include workers from a nuclear family (mother, father and child) who work in their own family's plantation.	



Term	Definition	Source
ndigenous	Indigenous peoples are inheritors and	P&C 2018
Peoples	practitioners of unique cultures and ways of relating to people and the environment. They have retained social, cultural, economic and political characteristics that are distinct from those of the dominant societies in which they live. Despite their cultural differences, indigenous peoples from around the world share common problems related to the protection of their rights as distinct peoples.	UNDESA, Division for Inclusive Social Development, Indigenous Peoples
	Indigenous peoples have sought recognition of their identities, way of life and their right to traditional lands, territories and natural resources for years, yet throughout history, their rights have always been violated. Indigenous peoples today, are arguably among the most disadvantaged and vulnerable groups of people in the world. The international community now recognises that special measures are required to protect their rights and maintain their distinct cultures and way of life.	
	In the Indonesian context, Indigenous Peoples are Indonesian citizens who have unique characteristics, live harmoniously in a group according to their customary law, have a bond with their ancestors or similar relations, have strong connection to the land and its environment, and have a value system that determines their own economic, social, political, culturale and legal system and have been utilising a particular region for generations.	Minister of Home Affairs Regulation No. 52/2014 regarding the Guide to Recognition of and Protection for Customar Law Community.

Term	Definition	Source
Integrated	IPM is the careful consideration of all available	P&C 2018
Pest	pest control techniques and subsequent	FAO 2013
Management	integration of appropriate measures that	
(IPM)	discourage the development of pest	http://www.fao. org/
	populations and keep pesticides and other	agriculture/crops/
	interventions to levels that are economically	thematic-sitemap/
	justified and reduce or minimise risks to	theme/pests/ipm/en/
	human health and the environment. IPM	
	emphasises the growth of a healthy crop with	
	the least possible disruption to agro-	
	ecosystems and encourages natural pest control mechanisms.	
Internal		Smallholder Interim
Control	A set of rules, policies, and procedures which an organisation implements to provide	Group (SHIG)
System (ICS)	direction, increase efficiency and strengthen	Group (Silid)
System (ICS)	adherence to policies to manage a group.	
New Planting	Planned or proposed planting on land not	New Planting Procedure
New Planting	previously cultivated with oil palm.	2015
Deet	······································	P&C 2018
Peat	A soil with cumulative organic layer(s) comprising more than half of the upper 80 cm	PQC 2010
	or 100 cm of the soil surface containing 35%	PLWG2 July 2018
	or more of organic matter (35% or more loss	Derived from FAO and
	on ignition) or 18% or more organic carbon.	USDA definition for
	Note, for management of existing plantations	Histosols (organic soils)
	in Malaysia and Indonesia, a narrower	(FAO 1998, 2006/7;
	definition has been used, based on national	USDA 2014)
	regulations: namely soil with an organic layer	
	of more than 50% in the top 100 cm	
	containing more than 65% organic matter.	
Pesticide	Substances or a mixture of substances	P&C 2018
	intended for preventing, destroying, repelling	
	or mitigating any pest. Pesticides are	
	categorised into four main substituent	
	chemicals: herbicides; fungicides; insecticides	
	and bactericides.	



Term	Definition		Source
Rare, threatened and endangered (RTE) Species		ned by the High Conservation e Network (HCVRN).	HCVRN Common Guidance for the Identification of HCVs
SHIG	created to sup Objective 2 of	terim Group is the group port the RSPO in implementing the RSPO Smallholder Strategy develop a simplified certification mallholders.	
Smallholder	Independent Smallholder	All smallholder farmers that are not considered to be Scheme Smallholders [see definition for Scheme Smallholders below] are considered Independent Smallholder farmers.	SHIG
	Scheme Smallholder	<ul> <li>Smallholder farmers,</li> <li>landowners or their delegates</li> <li>that do not have the:</li> <li>enforceable decision- making power on the operation of the land and production practices; and/or</li> <li>freedom to choose how they utilise their lands, type of crops to plant, and how they manage them (how</li> </ul>	SHIG
		they organise, manage and finance the land).	

Term	Definition	Source
Smallholder farm	Individuals or (extended) families producing oil palm on individual or multiple smallholder plots, under the thresholds currently defined by RSPO for smallholders.	SHIG
	In Indonesia, an Independent Smallholder plantation area is less than or equal to 20 ha. Such an area is the maximum accumulated area of all farmlands controlled by the smallholder or family group in the country, as per Government Regulation in lieu of Law (PerPPU) No.56/1960.	PerPPu No. 56/1960
	PERPPU No. 56 year 1960 (Article 1 Sub article 1) stipulates:	
	An individual or individuals who live as a family are only allowed to control agriculturale land, either rice field, dry land or rice field and dry land, which is either their own or of others with a maximum size of 20 ha.	
	The Ministry of Agrarian Regulation (PERMEN Agraria) No.18 Year 2016 (Article 3 Sub Article 3a stipulate:	Permen Agraria No. 18 year 2016
	The land threshold for individuals in non- densely populated area is at 20 ha.	
	With regards to both regulations, the land threshold of Independent Smallholders in Indonesia is 20 ha wherein the threshold is accumulative land that is controlled by an individual and or a family group in Indonesia.	



Term	Definition	Source
	In case an Independent Smallholder also uses their lands for other crops, the maximum area for independent oil palm smallholding will be calculated based on the PerPPU No.56 Year 1960, where the accumulated size of these areas (including oil palm and others) may not be more than 20 ha.	
Smallholder plot	Land owned by a smallholder that is planted with oil palm or allocated for new planting with oil palm or replanting.	SHIG
Steep Terrain	Areas above 25 degrees or based on a National Interpretation process.	P&C 2018 Annex 1 National Interpretation
Unit of Certification for ISH Standard	The entity that signs the certification agreement and holds the RSPO certificate. This entity takes responsibility for the development and implementation of the group's internal management system and all member farms' management systems. The group management assures member farms' compliance with the Standard.	SHIG
Vulnerable Groups	Any group or sector of society that is at higher risk of being subjected to social exclusion, discriminatory practices, violence, natural or environmental disaster, or economic hardship than other groups, such as indigenous peoples, ethnic minorities, migrants, disabled people, the homeless, isolated elderly people, women and children.	P&C 2018
Worker	Men and women, migrants, transmigrants, contract workers, casual workers and employees from all levels of the organisation, on the farm and in the ICS, that are outside of the family, where family is defined as one household.	SHIG

Term	Definition	Source
Young person	Young workers are aged 15, or above the	P&C 2018
	minimum age of employment but under the age of 18. According to the ILO, "these workers are considered 'children' even where they may legally perform certain jobs."	ILO minimum Age Convention, 1973 (no. 138)
2018 P&C	Refers to the existing RSPO Principles and Criteria for the Production of Sustainable Palm Oil (2018) approved by the General Assembly in 2018. The Indonesia National Interpretation of the 2018 RSPO P&C has been approved by	
	the RSPO Board of Governors as of 20 April 2020.	
Transfer of Work Contract	Practice that transfers or otherwise modifies the employment provisions that where previously agreed upon by the worker, either verbally or in writing, that has led to a worsening condition or reduced benefit. No revision should be allowed to the work contract, except when the revision is made to meet Indonesia law and provide more equal or better provisions.	
Cooperation Agreement	An agreement that resulted from a negotiation between the labour union(s) registered under the agency responsible for employment affairs and business actor(s) or business association, that sets forth employment conditions and both parties' rights and obligations.	Law 13 of 2003
Peatland	Peat refers to an organic material naturally formed out of vegetation wich remains not appropriately decomposed, with a depth of 50 cm or more and accumulated in swamps.	Government Regulation No. 57/2016 on Peat Ecosystem Protection and Management.
Riparian Zone	Refers to the Guidance/Tool Kit on Management of Riparian that crossing the palm oil plantation which is currently developing	

Annex

# **SMALLHOLDER DECLARATION**

/

# By signing this Smallholder Declaration, I assert that:

- A. I recognise the importance of sustainable production.
- B. I will join a farmer group to pursue group certification of the RSPO ISH Standard and comply with the principles and their relevant criteria and indicators
- C. I will provide the following information to my and group manager:
  - 1. All land holdings
  - 2. Location (coordinates) of all plots currently planted with oil palm
  - 3. Information on all plots converted and planted with oil palm after 2005 (through use of the simplified combined HCV-HCS approach for Smallholders)
  - 4. Any plots located on steep slopes
  - 5. Any plots located on peat
  - 6. Details on plans for replanting and expansion of oil palm
  - 7. Any existing land disputes
  - 8. Ownership and land use status
  - 9. Source of farm labour.

### D. I commit to the following:

- 1. Continue to progress along the standard and meet the required milestones for progress
- 2. Participate in trainings as required and actively participate in the group
- 3. Ensure no forced labour on farm operations and end any existing forced labour.
- 4. Pay national level minimum wage
- 5. Respect the rights of workers to file a complaint
- 6. Provide safe working conditions and facilities
- 7. No discrimination, harassment or abuse on the farm
- 8. Ensure no child labour on farm operations and end any existing child labour

- 9. Not clearing or acquiring land from indigenous peoples, local communities, or other users without their free, prior and informed consent (FPIC), based on a simplified FPIC approach
- 10. Resolve any existing disputes
- 11. No new planting or no expansion of existing farms in primary forests, HCV areas, HCS forests, in riparian areas, or on steep slopes (more than 25 degrees or as in National Interpretation)
- 12. Protect HCVs and HCS forests through the precautionary practices approach
- 13. No new planting on peat and replanting on peat only in areas with low risk of flooding and saline intrusion
- 14. Use of best management practices for oil palm on peat
- 15. No burning for preparing land or pest control
- 16. Minimise and control erosion.



#### **Smallholder Benefits**

By adopting sustainable farming practices and complying to the RSPO ISH Standard, I understand I will have:

Knowledge on how to optimise productivity and yields by implementing the good and sustainable agricultural practices that I have been trained on; Knowledge on how to trade and participate in the market for sustainable palm oil and manage my farm professionally and become financially sustainable; Structure as well as agency to be able to take the necessary steps towards a sustainable livelihood for my family and my community.

I recognise I will have access to technical support and financial support as well as access to trade in the market for sustainable palm oil offered by the RSPO and its members, to enable me to realise the benefits of sustainable farming practices.



# RSPO INDEPENDENT SMALLHOLDER MEMBER

All independent SMALLHOLDERS members who will go for RSPO certification must complete form to disclose land tenure and land use history and existence of land conflict in their plantation plot as part of fulfilment of RISS indicators 2.2 [E] and 2.3 [E].

#### SECTION 1: INDEPENDENT SMALLHOLDERS DETAILS

Group Name : SMALLHOLDERS Name : Personal ID Number : Place & Date of Birth : Address Sub village/ RT & RW Village/Non-Autonomous Village District/Municipality Province Mobile Number (if available) : E-mail (if available) :

PLANTATION PLOT 1			
Plantation Area	- 3	Ha	
Plantation Location	3	Sub viilage or RT/RW	
		Village & Subdistrict	
		District	
		Province	
		Coordinates: attached	
		Map: attached	
Plantation Boundaries	2	Borders	to the East
		Borders	to the West
		Borders	to the North
		Borders	to the South
		And so on	
Tenure Subject)*	3	Land controlled by individuals	
		Land controlled by group, namely	
		Land controlled by extended family,	namely
Tenure Object)*	1	Control of land and crops/plants	22311200222
		Control of land only	
		Control of crops/plants only	
Tenure Type)*	÷.	Right to Own	
		Borrow to Use	
		Lease	
Source of Tenure)*	- 3	If plantation was cleared for the first	time, explain land clearing history.
		When was land cleared,	
		(	
		Name evidence/witnesses during lan	d clearing

)" Choose one

Plantation Area	0	Ha
Plantation Location	2	Sub village or RT/RW
		Village & Subdistrict
		District
		Province
		Coordinates: attached
		Map: attached
Plantation Boundaries	÷	Borders to the East
		Borders to the West
		Borders to the North
		Borders to the South
		And so on
Tenure Subject)*	:	Land controlled by individuals
		Land controlled by group, namely
		Land controlled by extended family, namely
Tenure Object)*	0	Control of land and crops/plants
		Control of land only
		Control of crops/plants only
Tenure Type)*	;	Right to Own
		Borrow to Use
		Lease
Source of Tenure)*	:	If plantation was cleared for the first time, explain land clearing history.
		When was land cleared,
		()
		Name evidence/witnesses during land clearing,
		()
	5	If land was inherited, explain the land inheritance process.
		When was the land inherited,
		()
		From whom was the land inherited,
		()
		Name evidence/witnesses of handover of inheritance:
		()
		If land was gained through purchase and sale, explain the history.
		When was the land purchase and sale conducted,
		()
		From and to whom was the purchase and sale conducted,
		()
		Name evidence/witnesses to the purchase and sale process.
		()
		If land was obtained from land distribution through government project such as
		transmigration or other projects, explain the history:
		Name of Project/Transmigration Settlement Unit (UPT),
		()
		Project Period,

)\* Choose one





Plantation Area	0	_	Ha	
Plantation Location	;	Su	o village or RT/RW	
		_		
		Vill	age & Subdistrict	
		Dis	trict	
		Pro	vince	
		Co	ordinates: attached	
		Ma	p: attached	
Plantation Boundaries	:	Bo	ders	to the East
		Bo	ders	to the West
		Bo	ders	to the North
		Bo	ders	_ to the South
		An	d so on	
Tenure Subject)*	:		Land controlled by individuals	
			Land controlled by group, namely	
			Land controlled by extended family, namely	
Tenure Object)*	0		Control of land and crops/plants	
			Control of land only	
			Control of crops/plants only	
Tenure Type)*	1		Right to Own	
			Borrow to Use	
			Lease	
Source of Tenure)*	5		If plantation was cleared for the first time, explain land	I clearing history.
			When was land cleared,	
			(	)
			Name evidence/witnesses during land clearing,	
			(	)
	:		If land was inherited, explain the land inheritance proc	ess.
			When was the land inherited,	
			(	)
			From whom was the land inherited,	
			(	)
			Name evidence/witnesses of handover of inheritance:	
			(	)
			If land was gained through purchase and sale, explain	the history.
			When was the land purchase and sale conducted,	
			(	)
			From and to whom was the purchase and sale condu-	cted,
			(	)
			Name evidence/witnesses to the purchase and sale p	rocess,
			(	)
			If land was obtained from land distribution through	government project such as
			transmigration or other projects, explain the history:	
			Name of Project/Transmigration Settlement Unit (UPT	<sup>•</sup> ),
			(	)
			Project Period,	

)" Choose one



		Name evidence/witnesses to land distribution,	
		6	)
Utilisation History)*	(5)	Rice field	
		<ul> <li>Number/area of rice plants,</li> </ul>	
		( stalks/Ha)	
		Utilisation Period,	
		(to)	
		Mixed Garden	
		<ul> <li>Crop/Plant Species,</li> </ul>	
		()	
		<ul> <li>Number/area of each species,</li> </ul>	
		(plants/Ha)	
		Utilisation Period,	
		(to)	
		Oil Palm	
		Number/area of oil palm,	
		(palms/Ha)  • Utilisation Period.	
		• Cuinsation Period, (to)	
		Other activities	
		Other activities Name other activities that have been carried out in the plantation plot,	
		/	
		( □ Utilisation period for other activities, (	
PLANTATION PLOT 3		V	
		V	2
PLANTATION PLOT 3 Plantation Area Plantation Location		Utilisation period for other activities,	1
Plantation Area	100	Utilisation period for other activities,	2
Plantation Area		Utilisation period for other activities,	
Plantation Area	(1996) (1996)	Utilisation period for other activities,	
Plantation Area		Utilisation period for other activities,	
Plantation Area		Utilisation period for other activities,	
Plantation Area	(1) (1)	Utilisation period for other activities,	
Plantation Area Plantation Location	2	Utilisation period for other activities,	
Plantation Area Plantation Location		Utilisation period for other activities, Utilisation period for other activities, Ha Sub village or RT/RW Village & Subdistrict District Province Coordinates: attached Map: attached Borders to the East	
Plantation Area		Utilisation period for other activities,	
Plantation Area Plantation Location		Utilisation period for other activities, Ha Sub village or RT/RW Village & Subdistrict District Province Coordinates: attached Map: attached Borders to the East Borders to the West Borders to the North	
Plantation Area Plantation Location	451 105	Utilisation period for other activities, Utilisation period for other activities, Letter activities, Le	
Plantation Area Plantation Location Plantation Boundaries		Utilisation period for other activities, Utilisation period for other activities, Letter definition of the factor of the facto	
Plantation Area Plantation Location		Utilisation period for other activities,  Utilisation period for other activities,  Ha Sub village or RT/RW Village & Subdistrict District Province Coordinates: attached Map: attached Borders Coordinates: attached Borders Coordinates: attached Land controlled by individuals	
Plantation Area Plantation Location Plantation Boundaries		Utilisation period for other activities, Utilisation period for other activities, Ha Sub village or RT/RW Village & Subdistrict District Province Coordinates: attached Map: attached Borders Coordinates: attached Borders to the East Borders borders to the West Borders to the North Borders to the South And so on Land controlled by individuals Land controlled by group, namely	
Plantation Area Plantation Location Plantation Boundaries Tenure Subject)*	4	Utilisation period for other activities,	
Plantation Area Plantation Location Plantation Boundaries	4	Utilisation period for other activities,  Ha Sub village or RT/RW Village & Subdistrict District Province Coordinates: attached Map: attached Borders Coordinates: attached Borders to the East Borders to the West Borders to the North Borders to the South And so on Land controlled by individuals Land controlled by group, namely Control of land and crops/plants	
Plantation Area Plantation Location Plantation Boundaries Tenure Subject)*	4	Utilisation period for other activities,	

)\* Choose one



		Borrow to Use
		Lease
Source of Tenure)*	: C	I If plantation was cleared for the first time, explain land clearing history.
		When was land cleared,
		()
		Name evidence/witnesses during land clearing,
		()
	: 0	I If land was inherited, explain the land inheritance process.
		When was the land inherited,
		(
		From whom was the land inherited.
		( )
		Name evidence/witnesses of handover of inheritance:
		( )
		I If land was gained through purchase and sale, explain the history.
		When was the land purchase and sale conducted,
		(
		From and to whom was the purchase and sale conducted,
		Name evidence/witnesses to the purchase and sale process,
		(
	-	I If land was obtained from land distribution through government project such as
		transmigration or other projects, explain the history:
		Name of Project/Transmigration Settlement Unit (UPT),
		()
		Project Period,
		( )
		Name evidence/witnesses to land distribution.
		( )
Utilisation History)*		I Rice field
,,		Number/area of rice plants,
		(stalks/Ha)
		Utilisation Period,
		(to)
		Mixed Garden
		<ul> <li>Crop/Plant Species,</li> </ul>
		()
		<ul> <li>Number/area of each species,</li> </ul>
		(plants/Ha)
		Utilisation Period,
	_	(to)
	L	<ul> <li>Oil Palm</li> <li>Number/area of oil palm,</li> </ul>
		Kumber/area of oil paim,     (palms/Ha)
		Utilisation Period.
		(
		Other activities
		Name other activities that have been carried out in the plantation plot,
L		

)\* Choose one

**RSPO** 

Utilisation period for other activities,

(

#### SECTION 3: INDEPENDENT SMALLHOLDERS'S STATEMENT ON LAND TENURE AND UTILISATION HISTORY

To the best of my knowledge and belief, I have fully disclosed the land tenure and utilisation history in Section 2 of this form in accordance with the requirements of RISS Indicator 2.2 [E].

I hereby state that all information provided in Section 2 of this form is true and that all plantation plots that I have included in the RSPO certification process is of clear tenure and utilisation history, and was not obtained by taking the rights of other community members.

Signature

Date\_

#### SECTION 4: EXISTENCE OF LAND CONFLICT

1. PLANTATION PLOT 1)\*

There is no land conflict or objection from other parties of the ownership or ublisation that I conduct on the land.
 There is ongoing or potential conflict due to the objection of other parties to the ownership and utilisation that I conduct on the land.

- 2. PLANTATION PLOT 2)\*
  - There is no land conflict or objection from other parties of the ownership or utilisation that I conduct on the land.
     There is ongoing or potential conflict due to the objection of other parties to the ownership and utilisation that I conduct on the land.

#### 3. PLANTATION PLOT 3)\*

There is no land conflict or objection from other parties of the ownership or utilisation that I conduct on the land.
 There is ongoing or potential conflict due to the objection of other parties to the ownership and utilisation that I conduct on the land.

#### Remarks:

- 1. If there is ongoing or potential land conflict, please fill in Sections 5 and 6B of this form.
- 2. If there is no ongoing or potential land conflict, skip Section 5 and complete Section 6A in this form.

#### SECTION 5: DETAILS ON LAND CONFLICT/POTENTIAL LAND CONFLICT

Location of land conflict/potential land conflict)\* Plantation Plot 1
 Plantation Plot 2
 Plantation Plot 3

)\* Choose one

Page | 6

1



Type of land conflict/potential land conflict)*	:	Conflict of ownership with another party Conflict of access to land Conflict of natural resources on the land (e.g. Water sources or mineral/mining resources) Others, describe:
Explain timeline of land conflict/potential land conflict	:	
Name the parties involved in the land conflict/potential land conflict	1	
How long has the land conflict/potential land conflict occur	;	months or year
Stage of land conflict/potential land conflict currently faced)*		Potential conflict, in which there are other parties expressing verbal objection to the land ownership and utilisation, but the land can still be managed as usual. Early stages of conflict, in which there are other parties expressing verbal and/or written objection to the land ownership and utilisation. In this stage the land cannot be managed due to the objection expressed by other parties. Advanced stages of conflict – through familial measures, in which the parties in conflict are in communications and there have been deliberation efforts facilitated by group manager and local government officials. Advanced stages of conflict – through legal measures, in which the parties in conflict are in communications and there have been conflict resolution efforts through legal means, namely through court. Others, describe:
Explain the plan for land conflict/potential land conflict resolution	:	
Time required to resolve land conflict/potential land conflict	I	Around 1-6 months Around 12 months Others, describe:

)" Choose one

SECTION 6: SMALLHOLDERS CONFLICT	'S STATEMENT ON EXISTENCE OF LAND CONFLICT/POTENTIAL LAND
Section 6A. Sign the statemen independent SMALLHOLDERS	t in this section if there is no land conflict/potential land conflict in the S's plantation.
included in the RSPO certificatio	d belief, there is no land conflict/potential land conflict in the plantation plots that I have in process. I have fully disclosed this statement in Section 4 of this form in accordance indicator 2.3 [E]. I hereby state that all information provided in Section 4 of this form is
Signature	Date
Section 6B. Sign the statemen SMALLHOLDERS's plantation	t in this section if there is land conflict/potential land conflict in independent
	nd belief, every land conflict/potential land conflict taking place in my plantation plots ctions 4 and 5 of this form in accordance with the requirements of RISS Indicator 2.3
	on provided in Sections 4 and 5 of this form is true. Furthermore, I state that I will in accordance with the plan and timeline as stated in Section 5 of this form to achieve ct resolution.
Signature	Date

SECTION	7: GROUP	MANAGER'S	STATEMENT

To the best of my knowledge and belief, all information as provided in this form is true and in accordance with the requirements of RISS Indicators 2.2 [E] and 2.3 [E]. As \_\_\_\_\_\_''s group manager, I state that I will provide the support needed by the member and will cooperate with relevant parties to ensure the fulfilment of requirements of RISS Indicators 2.2 [E] and 2.3 [E].

Signature \_\_\_\_

Date \_\_\_\_

Acknowledged by,

Head of Cooperative/Farmer Group

Head of Village/Kelurahan

)\* Choose one



# RSPO INDEPENDENT SMALLHOLDERS MEMBER

All independent SMALLHOLDERS members who have disclosed the existence of land conflict in their plantation plots must complete this form as part of the fulfilment of RISS Indicators 2.3 [TC-A] and 2.3 [TC-B].

# SECTION 1: INDEPENDENT SMALLHOLDERS DETAILS Group Name SMALLHOLDERS Name Personal ID Number Place & Date of Birth Address Sub-Village/RT & RW Village/Non-Autonomous Village

District/Municipality Province Mobile Number (if available) : E-mail (if available) :

Location of land	:	Sub village or RT/RW
conflict/potential land conflict		Village & Subdistrict
		District
		Province
		Coordinates, attached
		Map: attached
Type of land conflict		Explain:
Time spent for conflict resolution	3	Explain:
Explain the measures taken to resolve land conflict	2005	
Name the parties involved in land conflict resolution measures	4	
Stage of land resolution conflict achieved so far}*	3	Advanced stages of conflict – through familial measures, in which deliberation efforts to resolve conflict are taken as facilitated by group managed and loca government officials. Attach a copy of conflict resolution agreement througi deliberation, and attendance list and minutes of deliberations for conflict/potential

)\* Choose one

conflict resolution.

Advanced stages of conflict – through legal measures, in which deliberations were not able to reach an agreement, and the parties in conflict agree to go through legal measures/court. Attach the agreement report on land conflict resolution through legal measures.

Conflict/potential conflict is resolved. Attach conflict resolution report.

Remarks

- 1. If land conflict resolution measures are ongoing and there is a land conflict resolution follow-up plan agreed by the parties, please complete Sections 3 and 4B of this form.
- If the land conflict or potential conflict resolution is resolved, skip Section 3 and please complete Section 4A of this form.

SECTION 3: LAND CONF	LIC	TRE	SOLUTION FOLLOW-UP PLAN
Explain the cause for the land conflict to be unresolved			
Explain follow-up plan to be taken for land conflict resolution	3		
Steps to be taken to ensure land conflict is resolved			
Time required for land conflict resolution follow- up plan)*			Around 1-6 months Around 12 months Others, describe:
Name the parties to be involved in the land conflict resolution follow- up plan	19		

# SECTION 4: SMALLHOLDERS'S STATEMENT ON EXISTENCE OF LAND CONFLICT/POTENTIAL LAND CONFLICT

)\* Choose one



Section 4A. Sign the statement in SMALLHOLDERS's land is resolved.	this section if conflict/potential conflict in the independent
•	between the parties, I hereby state that the conflict/potential conflict in the ion 2 of this form has been resolved. Thus, this land is now suitable for and rs 2.3 [TC-A] and [TC-B].
Signature	Date
yet resolved, but there is an agreement a I hereby state that the conflict in the plant	ection if the conflict in the independent SMALLHOLDERS's land is not imong the parties about the resolution follow-up plan to be taken. ation plot as explained in the location disclosed in Section 2 of this form is int among the relevant parties regarding the resolution follow-up plan as
I hereby state that all information as provid	ed in Sections 2 and 3 of this form is true. I also state that I will cooperate with the plan and timeline as stated in Section 3 of this form to ensure
Signature	Date

To	support	the	land	conflict	resolution Name and Po	follow-up sition) from	plan,		hereby	give	consent (N	t Iam
of O form		to mor	nitor part		tire land confli					ated in \$	Section 3 of	f thi
diss obta	emination re	egardin ne parti	g the co es in co	nflict and nflict, by ta	anager and/or conflict resolu king into cons		hird part	/ ma	y be done	as long	g as conse	nt i

**RSPO** 

#### Remarks:

- The engagement of a third party as independent monitor in the conflict resolution follow-up may be done if the group manager and parties involved in the conflict feel that they need the engagement of a third party.
- The function of monitoring by a third party is to ensure that the land conflict resolution follow-up plan in the plantation map as provided in Sections 2 and 3 of this form is carried out in accordance with RSPO FPIC Guide.
- 3. Third party monitor also acts to provide inputs to support the resolution of the ongoing land conflict.
- 4. Third party monitor may be community figures, customary figures, NGO activists, independent SMALLHOLDERS facilitators, legal practitioners, and other parties regarded to have appropriate knowledge and time to monitor the land conflict resolution.
- Third party monitor may be suggested by the group managed and must be approved by the parties involved in the conflict.

#### SECTION 6: GROUP MANAGER'S STATEMENT

To the best of my knowledge and belief, all information as provided in this form is true and in accordance with the requirements of RISS Indicators 2.3 [TC-A] and [TC-B]. As manager of \_\_\_\_\_\_'s group manager, I state that I will provide the support needed by the member and will cooperate with relevant parties to ensure the fulfilment of requirements of RISS Indicators 2.3 [TC-A] and [TC-B].

Signature

Date \_\_\_\_

Acknowledged by,

Head of Cooperative/Farmer Group

Head of Village/Kelurahan

)" Choose one







# LIST OF WORKERS

Name of KUD

Village: Sub District

List of Workers

No.	Name	Owner of Plantation	Farmer Group	Birth Place	Dae of Birth	Age	ID Number	Gender	Religion
1									
2									
3									
4									
5									
6									
7									
8									
9									
10									
11									
12									
13									

#### Name of KUD

Village Sub District

# DAFTAR KARYAWAN KUD

_								
No.	Name of Staff	Birth Place	Date of Birth	Age	ID Number	Gender	Religion	Place of Origin
1								
2								
3								
4								
5								
6								



			T)	ype of Wo	rk					Facility p	rovided by the owner	
Place of Origin	Harvesti	Fertilisi ng	Spray	slash	Driver	Loading Helper	Slendin g	payrate	Pelatihan	PPE	Insurance	Other Facilities
	-	<u> </u>										

Acknowledge by, Group Manager

	 Type o	f Work	 		Insu	ance
				Pay Rate/monthy	Health	Work

Acknowledby by, Group Manager





The RSPO is an international non-profit organisation formed in 2004 with the objective to promote the growth and use of sustainable oil palm products through credible global standards and engagement of stakeholders.

## Roundtable on Sustainable Palm Oil

Roundtable on Sustainable Palm Oil Secretariat Kuala Lumpur, Malaysia www.rspo.org 😤 rspo@rspo.org 🔰

## Other Offices:

Jakarta, Indonesia

London, United Kingdom Beijing, China

Bogota, Colombia New York,

Zoetermeer, Netherlands